
DEPARTMENT OF CORRECTIONAL SERVICES

INMATE GRIEVANCE PROGRAM



ANNUAL REPORT

2006

ELIOT SPITZER GOVERNOR BRIAN FISCHER COMMISSIONER

INMATE GRIEVANCE PROGRAM ANNUAL REPORT - 2006

INMATE GRIEVANCE PROGRAM ANNUAL REPORT 2006

I. INTRODUCTION

The Inmate Grievance Program (IGP) functions under Departmental Directive #4040 entitled "Inmate Grievance Program" and Departmental Directive #4041 entitled "Inmate Grievance Program Modification Plan" and is established by the statutory mandates of Section 139 NYS Correction Law and N.Y.C.R.R., Title 7, Part 701.

The Inmate Grievance Program provides each inmate an orderly, fair, simple and expeditious method of resolving grievances pursuant to Section 139, NYS Correction Law. This grievance program includes procedures for inmates to resolve allegations of discriminatory treatment in accordance with the State Commission of Correction regulation 9 NYCRR Part 7695. Grievances filed prior to July 7, 1990 were reviewed by the NYS Commission of Correction and responded to by the Commissioner. Correction Law 139 was amended by Chapter 373 of the Laws of 1990 deleting the requirement that the Commission of Correction review individual grievances, yet required the Commission of Correction to review and assess the grievance process on an annual basis. The elimination of the advisory step ensures that the grievance process is more expeditious while at the same time allows the Commission of Correction to provide oversight.

On September 28, 1992, the U. S. Department of Justice, Office of the Associate Attorney General, pursuant to the authority conferred by Title 42, United States Code, Section 1997e and Part 40 of Title 28, Code of Federal Regulations granted full certification that the NYS Department of Correctional Services Inmate Grievance Program is in substantial compliance with the standards set forth in Part 40 of Title 28, Code of Federal Regulations. Based on this certification, the court may order that prior to litigating claims under 42 U.S.C. Section 1983, New York State inmates shall exhaust any remedies they have with respect to the claim through the Inmate Grievance Program. For the purpose of this order, the disposition of the Central Office Review Committee (CORC) constitutes sufficient proof of exhaustion. In 1996, the federal government passed the Prisoner's Litigation Reform Act (PLRA) which enacted the same requirement for all inmates.

On May 29, 2001, the United States Supreme Court decision in <u>Booth v. Churner</u> required that prisoners exhaust their administrative remedies before bringing damage lawsuits in federal court even if the administrative remedy does not provide damages. Subsequently, on February 26, 2002, the United States Supreme Court decision in <u>Porter v. Nussle</u> held that the exhaustion requirement applies to all inmate suits about prison life, whether they involve general circumstances or particular episodes and whether they allege excessive force or some other wrong. These decisions, along with the PLRA have had an impact on the number of grievances being appealed to CORC. The impact is addressed in Part IV of this report.

After an extensive review, the revision of Directive #4040 was issued on July 12, 2006. This revision included changes such as increases in the time frames at all levels, including the filing of the grievance by the inmate. In addition, the processing of grievances after transfer was revised to allow the inmate to determine if he/she wished to appeal the decision. Also, a new section of the directive was established to describe procedures already in place for the processing

of Strip Search/Strip Frisk grievances. The purpose of these revisions was to ensure that the IGP remains an orderly, fair, simple and expeditious method of resolving grievances and, at the same time, remains in compliance with the standards set forth in Part 40 of Title 28, Code of Federal Regulations and the Federal Certification.

II. STATISTICAL ANALYSIS OF IGP WORKLOAD

The number of grievances filed in 2006 was 44,484, a decrease from the 45,345 filed in 2005. This is a decrease of 861 grievances as compared to the increase of 758 grievances realized last year. However, the trend in the last seven years is one of fluctuating from an increase to a decrease each year and vice-versa with a high in 1999 of 45,797 grievances and a low of 41,281 in 2000. The non-calendared inmate contacts decreased steadily from 37,999 in 1999 to the 25,625 in 2005. In 2006, however, non-calendared contacts increased 3,911 to 29,536. The trend by inmates to file a grievance so that the administrative remedies can be exhausted has continued. Thus, the inmates who do file grievances are tending to exhaust the administrative remedy with an appeal to CORC.

This 2006 total of 44,484 represents a decrease of 1.9%, while the inmate population decreased by .07% from the 63,360 average in 2005 to an average of 63,316 in 2006 (refer to graphs #1 and #2). In 2006, there were 702.5 grievance submissions per one thousand inmates, which is 1.8% less than the 715.7 grievance submissions per one thousand inmates in 2005.

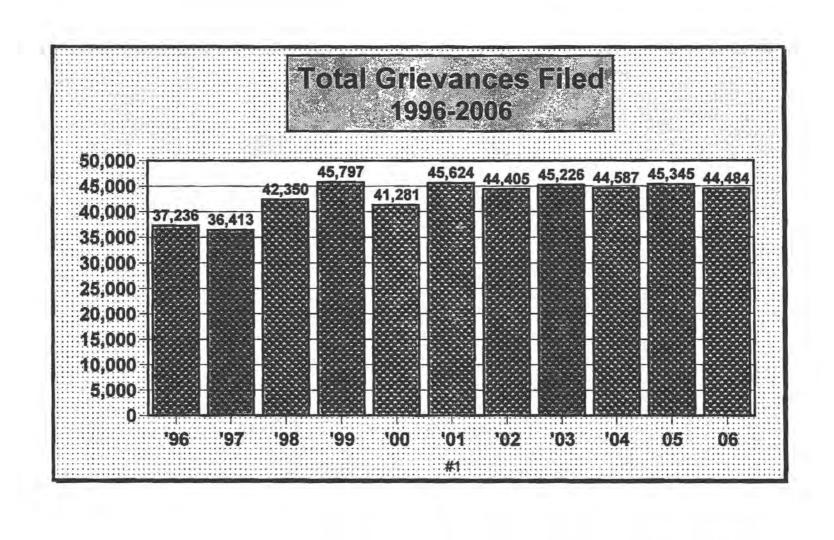
During 2006, IGP field staff recorded approximately 29,536 non-calendared inmate contacts which clarified issues and/or enabled inmates to resolve problems without the submission of calendared grievances. Non-calendared contacts in 2006 reflect an increase of 3,911 from the 25,625 non-calendared contacts logged in 2005.


In 2006, there were 4,796 grievances (10.78% of the total filed) informally resolved by the Inmate Grievance Resolution Committee (IGRC). The number of informal resolutions realized by the IGRC in 2006 is less than the 5,324 grievances (11.74% of the total filed) in 2005. This is a decrease of 528 informal resolutions, or a 9.9% decrease (refer to graphs #3 and #4).


There were 31,409 Inmate Grievance Resolution Committee (IGRC) hearings (70.61% of total filed) held statewide in 2006, a decrease from the 31,426 hearings (69.30% of total filed) in 2005. This reflects a decrease of 17 IGRC hearings. This decrease is consistent with the decrease in total grievances filed statewide (refer to graphs #5 and #6).

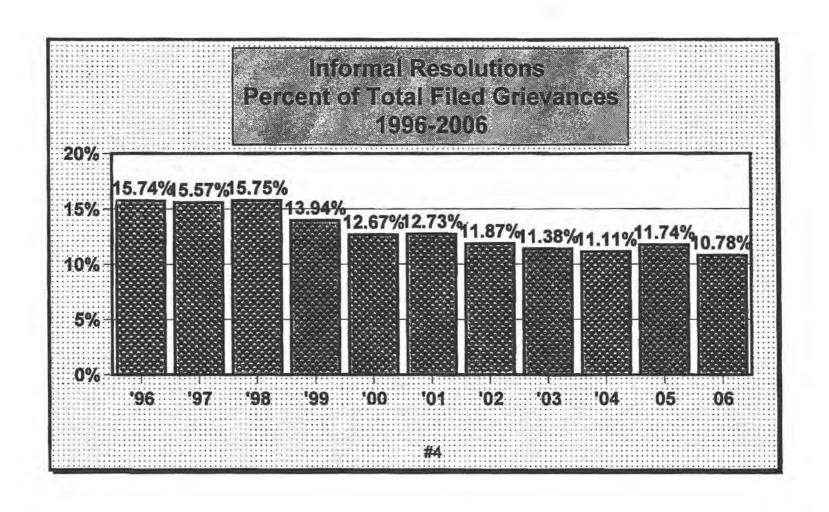
In 2006, there were 2,646 grievances closed and dismissed by the IGRC in accordance with Directive #4040, Section V. A. 5. This represents 5.9% of all grievances filed. For comparison, in 2005 a total of 2,796 grievances, or 6.2% of all grievances filed, were closed and dismissed by the IGRC.

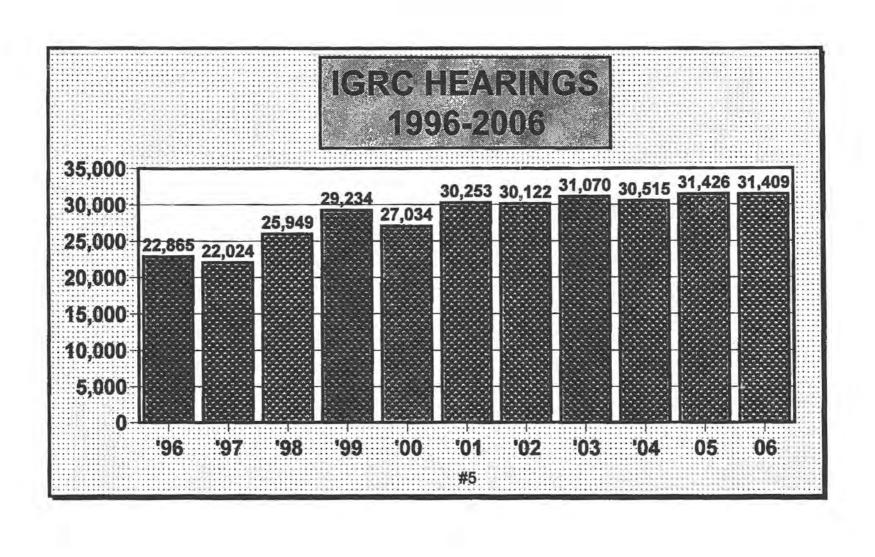
A total of 25,189 grievances were processed at the Superintendent's level in 2006. This reflects a decrease of 112 grievances, or a 0.4% decrease, from the 25,301 grievances addressed by the Superintendent in 2005. The 2006 figures indicate 56.62% of all grievances filed were processed at the Superintendent's level (refer to graphs #7 and #8).




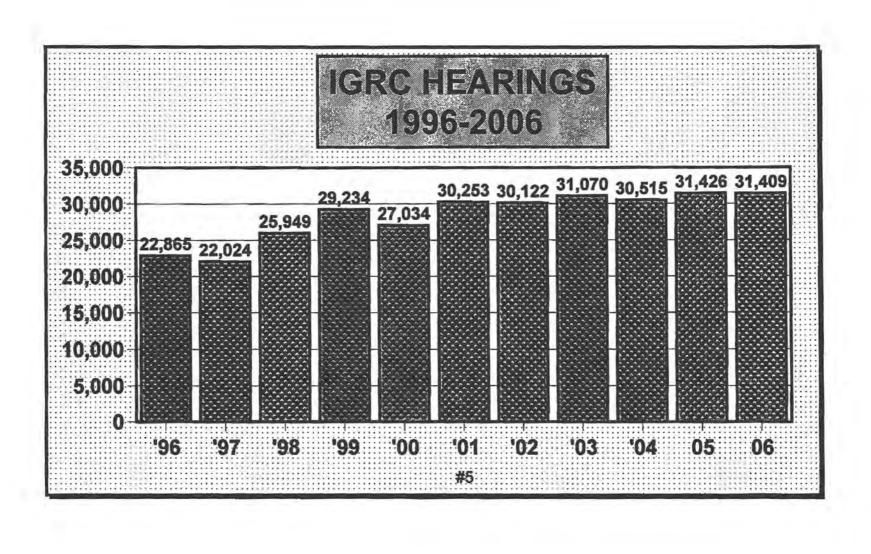





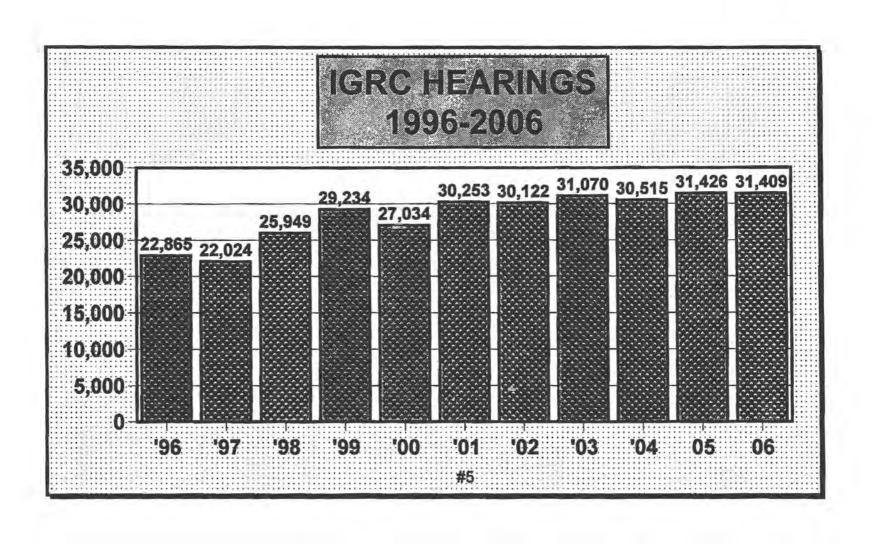





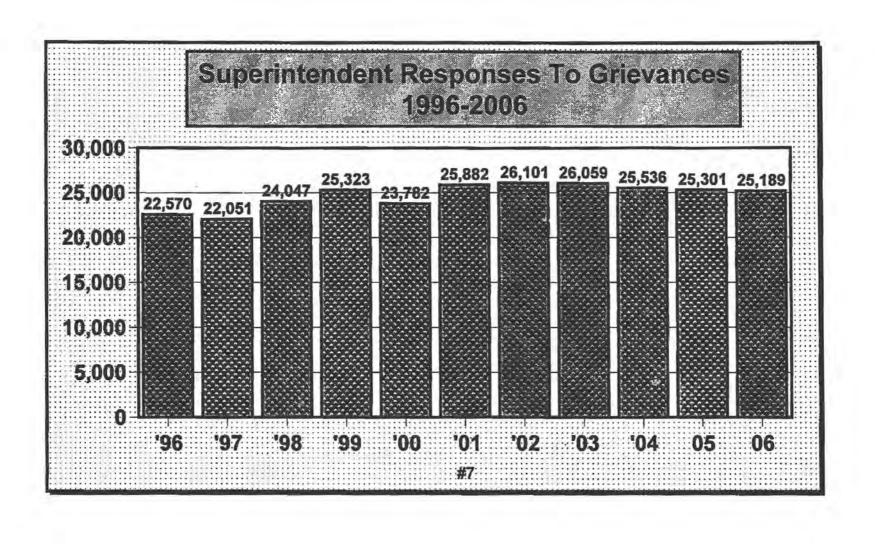


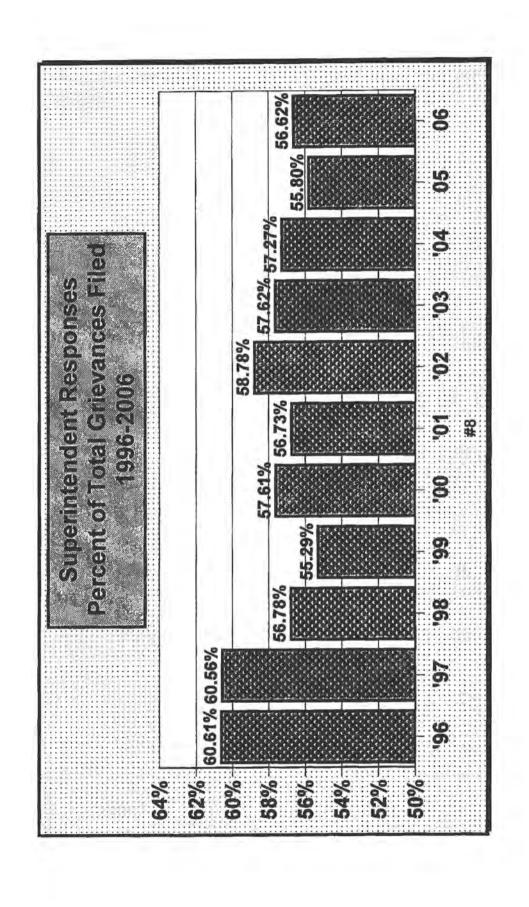


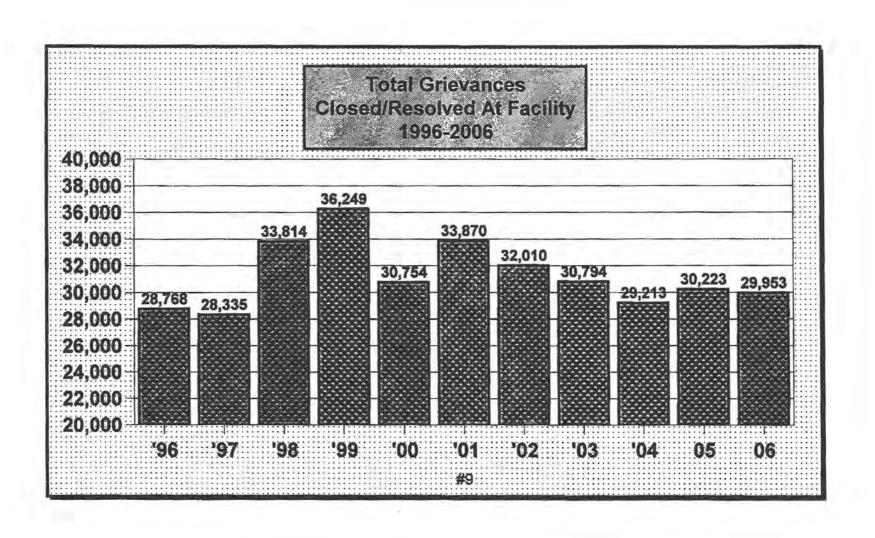


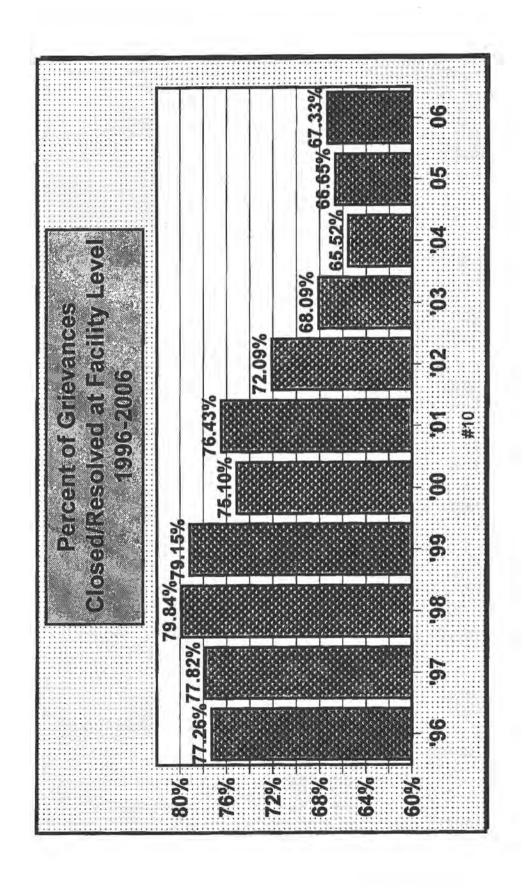












The total number of grievances resolved/closed at the facility level was 29,953 or 67.3% of all grievances filed. This reflects a decrease of 270 grievances from the 30,223 grievances closed at the facility level in 2005. For clarification, the number of grievances closed at the facility level has been computed by subtracting the number of grievances heard at CORC from the total number of grievances filed (refer to graphs #9 and #10).

As of February 1, 1994, any grievances related to allegations of violations of Directive #4910, Control of & Search for Contraband, during a strip search/strip frisk were reported on the Code Classification Sheet in Codes 25.1 for Strip Search and 25.2 for Strip Frisk. The strip search and strip frisk grievances were carried on the clerk's log and supplemental sheets in the same manner as all other grievances. In 2006, the number of grievances under Code 25.1 (20-Strip Search) and 25.2 (34-Strip Frisk) totaled 54. This compares to 47 in 2005, 58 in 2004, 49 in 2003, 65 in 2002, 82 in 2001, 72 in 2000, 74 in 1999, 74 in 1998, 78 in 1997, 82 in 1996, and 86 in 1995.

Beginning in September 1999, grievances related to Native American issues were to be monitored for two years. These grievances have "Native American" in the title and were reported monthly. Through 2000, there were 54 grievances regarding Native American issues reported. In 2001, there were 50 grievances in this category. Through July 2002, an additional 21 Native American grievances were reported. Although, still tracked in the same manner with the use of the title, subsequent reports have not been requested since July 2002.

A category regarding the Department's Smoke Free Policy was added to the Code Classification Sheet in 1999 as Code 23.1. There were 37 grievances filed in this category in 2006, as compared to 41 in 2005, 84 in 2004, 53 in 2003, 64 in 2002, 124 in 2001, and 158 in 2000.

Effective July 2000, any grievances related to allegations of pat frisks of female inmates were reported on the Code Classification Sheet under Code 25.3, Pat Frisk (Female Inmates). In the last six months of 2000, there were 3 grievances filed in this category. This total increased to 7 in 2001, 5 in 2002, 11 in 2003, 7 in 2004, and 9 in 2005. In 2006, there were 3 grievances reported.

In 2004, any grievances related to the Health Insurance Portability and Accountability Act (HIPAA) were filed in a new category as Code 22.1. There were 206 grievances filed in this category that year. In 2005, there were 170 grievances filed under Code 22.1, a decrease of 36 grievances. In 2006, there were 152 grievances filed under this code, a decrease of 18 from 2005.

III. IGP STAFF

Central Office staff made approximately 100 facility visits during 2006. Inmate Grievance Central Office staff conducted orientation/training sessions for 691 Training Academy Correctional Officer recruits, and 124 Sergeants in the Training Academy Sergeant's School. In addition to regularly scheduled weekly CORC meetings, IGP Central Office staff attended 40 meetings, conferences, ceremonies, training/meetings and various events.

During 2006, 9 facility staff transitions occurred due to reassignment, promotion and resignations. There were 3 Central Office staff transitions due to lateral transfer or promotion. All Inmate Grievance Programs that had staff transitions during 2006 received assistance from the regional program coordinators or other facility staff in order to help maintain the programs until replacement of staff was accomplished.

In 2006, staff transitions occurred at the following facilities:

<u>Albion C.F.</u> - The IGP Supervisor transferred to Gowanda C.F. in February 2005. The Rec. Supervisor monitored the IGP until a new IGP Supervisor was hired in February 2006.

<u>Bedford Hills C.F.</u> - The IGP Supervisor accepted a promotion as a Correction Counselor at Arthur Kill C.F., however, remained at Bedford Hills to supervise the IGP until a replacement is found.

<u>Cayuga C.F.</u> - The IGP Supervisor accepted a Correction Counselor position in December 2006, and agreed to supervise the program until a replacement is named.

Elmira C.F. - The IGP Supervisor took a lateral transfer to Watertown C.F. in December 2005. A new IGP Supervisor was hired in May 2006.

<u>Five Points C.F.</u> - The IGP Supervisor transferred to Wende C.F. in November 2006. The program is being supervised by the Rec. Program Leader and the IGRC Officer until a new IGP Supervisor is hired.

Green Haven C.F. - The IGP Supervisor transferred to Shawangunk C.F. in February 2006 and a new IGP Supervisor was hired in May 2006.

Greene C.F. - The IGP Supervisor retired in June 2006 and a new IGP Supervisor was hired in August 2006.

<u>Great Meadow C.F.</u> - The IGP Supervisor accepted a Correction Counselor position at Washington C.F. but continued to monitor the IGP, along with the IGP Supervisor from Mt. McGregor, until the new IGP Supervisor was hired in November 2006.

<u>Shawangunk C.F.</u> - The IGP Supervisor accepted a promotion to Correction Counselor in March 2006. He continued to supervise the IGP until a new IGP Supervisor was hired in May, 2006.

<u>Wende C.F.</u> - The IGP Supervisor accepted a promotion to a Steward position at Livingston, C.F. in October 2006 and a new IGP Supervisor was hired in November 2006.

In 2006, the following staff transitions occurred in Central Office as follows:

April - A new IGP Supervisor Trainee was hired. The Clerk II accepted a promotion in another office.

<u>September</u> - A KBS I was hired, however, returned to her hold item two weeks later in another agency.

<u>November</u> - Two KBS I's were hired, one from the Civil Service List and one transferred from another agency.

During 2006, Central Office staff responded to 2,779 letters from inmates, as well as correspondence from inmates' family and friends, compared to 3,335 in 2005. Central Office staff researched and copied grievance case materials for 51 Freedom of Information Law (FOIL) requests from various persons and agencies. Relevant to inmate litigation, Central Office staff researched and gathered grievance documents for 386 inquiries from the Attorney General's staff, a decrease from the 547 in 2005.

IV. Central Office Review Committee (CORC)

The CORC is the final appellate level of the Inmate Grievance Program. The CORC consists of the Deputy Commissioner and Counsel, Deputy Commissioner for Correctional Facilities, Deputy Commissioner for Program Services, Deputy Commissioner for Administrative Services, and the Deputy Commissioner and Chief Medical Officer, or their designees expressly authorized to act for them. The CORC functions on behalf of the Commissioner and under his authority. The CORC decisions have the effect of directives.

The PLRA of 1995, amended 42 U.S.C. Section 1997e(a), requires that inmates must exhaust available administrative remedies before litigating over prison conditions. This has been a major factor in the increase in grievance appeals. In addition, there have been two United States Supreme Court decisions that have been a catalyst in this increase. On May 29, 2001, the court decided in <u>Booth v. Churner</u> that even if the administrative remedy does not provide monetary damages, it is still an available remedy. Subsequently, on February 26, 2002, the court, in <u>Porter v. Nussle</u> decided that exhaustion is required in every situation, regardless of the nature of the inmate's underlying claim.

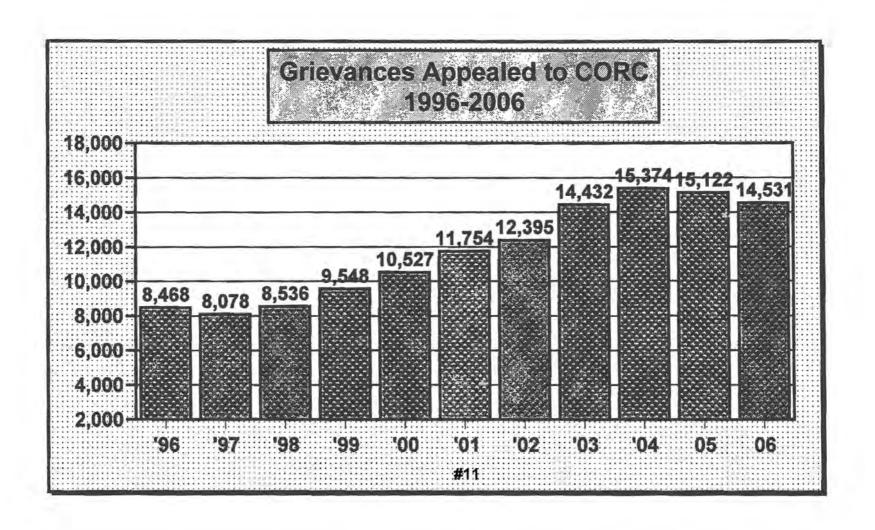
Grievance appeals to CORC decreased from the 15,122 in 2005 to 14,531 in 2006. This reflects a decrease of 591 grievance appeals. The CORC addressed 9,548 grievance appeals in 1999, 10,527 in 2000, 11,754 in 2001, 12,395 in 2002 and 14,432 in 2003, and 15,374 in 2004. Since 1999, the CORC has realized an annual increase of 4,983 grievance appeals, a 52.2% increase.

The number of the CORC responses to grievance appeals is affected by 'carry-overs' at the beginning (grievances filed in 2005 but received at the CORC in 2006) and the end (grievances filed in 2006 but answered by the CORC in 2007) of each year. The 14,531 total is the actual number of grievances answered by the CORC in 2006 (refer to graph #11).

Of the 14,531 grievances decided by the CORC in 2006, 5,231 or 36%, were determined to be meritorious or have merit in part. In 2005, 5,047 or 33% were found to be meritorious or have merit in part. The number of meritorious grievances in 2006 represents an increase of 184 grievances from 2005.

The CORC dispositions were transmitted back to the grievants in an average of 19 calendar days. This reflects an increase from the 17.8 calendar day average in 2005.

The CORC dispositions were transmitted back to the grievants in an average of 58.3 calendar days from the date filed at the facility. This is an increase of 1.3 calendar days from the calendar day average of 57 in 2005, but well within the 90 calendar day limit mandated by Title 28, Code of Federal Regulations and the Federal Certification.



MOST GRIEVED AREAS BY % FILED For 1999-2006

CODE	1999	CODE	2000	CODE	2002	CODE Staff Conduct	2001
Staff Conduct	17.29%	Staff Conduct	18.19%	Staff Conduct	18.02%	16.5.1	18.01%
Medical	14.96%	Medical	15.45%	Medical	16.63%	Medical Housing	16.73%
Housing	8.07%	Housing	7.66%	Housing	8.71%	Package	7.72%
Package Room	5.40%	Package Room	5.12%	Package Room	4.60%	Room	4.82%
Mess Hall	4.47%	Mess Hall	3.56%	SHU	3.47%	SHU	3.83%
CODE	2003	CODE	2004	CODE	<u>2005</u>	CODE	2006
Medical	18.52%	Medical	18.29%	Medical	18.31%	Medical	18.4%
Staff Conduct	16.45%	Staff Conduct	16.69%	Staff Conduct	15.69%	Staff Conduct	16.1%
Housing	8.27%	Housing	8.00%	Housing	7.07%	Housing	6.5%
Package Room	4.64%	Package Room	4.55%	Package Room	5.20%	Package Room	5.1%
SHU	3.25%	SHU	3.39%	SHU	4.03%	SHU	4.6%

V. GRIEVANCE TRENDS AND ANALYSIS

The 44,484 grievances filed in 2006 reflect a decrease of 861 grievance submissions from the 45,345 grievances filed in 2005. Historically, Code 24, Special Housing Units, had been one of the most grieved areas. From 1993 until 1998, it was not ranked among the five highest categories. Since 1998, the five most grieved categories in order of rank have been Staff Conduct, Medical, Housing-Internal Block Affairs, Package Room and Special Housing Units. The grievances filed from the S-Blocks, Southport C.F. and Upstate C.F. had an impact on each of these categories and are the primary reason the Special Housing Units code remains in the top 5 categories.

However, in 2002, Code 49, Staff Conduct, and Code 22, Medical, reversed positions with Code 22, Medical, becoming the lead category. The trends and analysis in each category continue to be consistent with prior years except for the increase in the number of medical grievances, as explained below.

1. CODE 22, MEDICAL

In 2006, the number of medical grievances filed was 8,193 compared to the 8,303 filed in 2005, a decrease of 110 or 1.3%. Medical grievances accounted for 18.4% of all grievances filed, compared to the 18.3% filed in 2005, an increase of .1%

The grievances can be attributed to the inmates who regularly file numerous medical complaints for real or perceived medical problems, and do so at any facility in which they are housed. Thus, many of the issues presented remain constant in this category. It is believed that

some medical grievances are filed in order to create a record of the grievant's request for medical attention or in an attempt to enhance medical treatment. There are grievances filed where the requested action is cited as a health concern, even though the request may be non-medical in nature. There has been no impact on this category by HIPAA, as evidenced by the decrease in Code 22.1 grievances from the 170 grievances in 2005 to the 151 in 2006.

In some cases, prolific grievants are seriously ill and the number of grievances they file often demonstrate anxiety. Many complain of chronic back pain, arthritis, etc. The anxiety results in grievances because of the time taken to accomplish an outside consult or appointment. This analysis is validated by the repetition in the composition of the complaints. Another factor is the perception on the part of inmates that recommendations made by outside consultants must be implemented without question, when in reality the Facility Health Services Directors evaluate the recommendation and determine the treatment plan for inmates under their care.

Further, an inmate's expectation of specific treatment plans and desired medical services often does not fall within the realm of possibility, nor are they medically indicated by facility doctors. Requests for specialty consultants such as dermatologists, podiatrists, ophthalmologists, allergists, neurologists and various others are common. Requests for medical procedures which are not in accordance with the medical provider's policy or the Department's Health Services Manual, and are not ordered by the Facility Health Services Director, account for some of the medical complaints.

In some grievances, a medical condition is cited as the reason for requesting items that are issued on medical order only. These requests are for items such as bed boards, orthopedic shoes, eyeglasses, nutritional supplements, Visine, skin creams, pain medications, medicated shampoos and vitamins. Other examples of special medical requests are single cells, lower bunks, additional showers, special diets, medical appliances and boxer shorts.

In some instances, the medical condition cited by the inmate does not exist according to that inmate's medical record, nor is it a condition already being addressed by the facility health staff. Access to outside health providers is also a factor in the number of medical grievances. The combination of perceived illness and actual illness within the inmate population is expected to continue to account for a portion of the number of medical complaints.

The S-Block, Upstate C.F. and Southport C.F. inmates do not come out of their cells except for visits, disciplinary hearings and if the facility doctor determines it is necessary for a medical examination. These inmates feel they should come out for all medical contacts due to privacy concerns.

An increase in the number of wheelchair inmates brought Americans with Disability Act (ADA) issues such as supplies, higher bed, catheters, outside trips, replacement wheelchairs and aides.

The description of grievances in the medical category is intended to demonstrate the variety of complaints received and is not a complete list of medical grievances.

2. CODE 49, STAFF CONDUCT

In 2006, the number of staff conduct grievances filed was 7,142 compared to the 7,116 filed in 2005, an increase of 26 grievances or .36%. The staff conduct grievances accounted for 16.1% of all grievances filed compared to the 15.7% filed in 2005.

A significant number of staff conduct grievances continues to be attributed to inmate interaction with staff resulting in misbehavior reports. The perception among staff is that some of the harassment complaints resulting from interaction between employees and inmates are filed by the inmates in an attempt to discredit misbehavior reports written by staff and to recover the \$5.00 surcharge imposed on inmates for affirmed misbehavior reports. A January 1992 revision of Title 7, NYCRR authorizes the surcharge.

Code 49, Staff Conduct, has remained in the five most grieved categories due to the wide range of issues that could be perceived and presented by inmates as inappropriate staff conduct or harassment. A review of Code 49 grievance titles substantiates that "Staff Conduct" numbers are inflated by inmate perception, any difference of opinion with staff and an inmate's unfamiliarity with facility policies or statewide rules.

For example, direct orders are commonly seen as a form of harassment as noted in the description of events in grievances submitted in this code. An inmate's failure to follow procedures may result in the loss of an opportunity to participate in an activity or to exercise an option. An example of this is when an inmate neglects to respond to announcements concerning the commencement of certain activities or the preparation of a list by staff of inmates who wish

to participate in an upcoming activity. This results in the inmate's inability to participate and consequently, the filing of grievances due to the perception of unfair treatment or that staff could have made an exception. The logistics involved in coordinating the activities and movement of large groups of people have not traditionally been readily appreciated by an inmate who files this type of complaint, since the result of such consideration would not support strict adherence to rules governing callouts, attendance and movement.

The examples of grievances in the staff conduct category are intended to demonstrate the variety of complaints received and are not a complete list of staff conduct grievances.

3. CODE 23, HOUSING-INTERNAL BLOCK AFFAIRS

In 2006, the number of Housing-Internal Block Affairs grievances filed was 2,913 compared to 3,206 filed in 2005, a decrease of 293 grievances or 9.1%. The grievances in this code accounted for 6.5% of all grievances filed, compared to the 7.1% filed in 2005, a decrease of .6%.

Grievances in this code concern physical housing conditions/issues such as double cell, double bunk, cube space, air circulation/fans, furniture, hot water, heat, window screens and storage space.

Service related grievances include cell cleaning supplies, laundering of clothes and linen, winter blankets, list taking procedures, callout procedures, haircuts, in-cell feed up, maintenance of housing areas and repair of housing areas. Other grievances pertain to supplies, enforcement of cell standards, desired/undesired cell moves, honor block denials, denied items or service, cleanliness, pest control measures, removal from double bunk beds, staff performance of duties, distribution of personal mail, mailboxes, razor issue policy, bulletin boards, posting of memos, announcements over public address system, television cable and radio/television volume.

The noted issues in this category are intended to demonstrate the variety of complaints filed in Code 23; it is not a complete list of housing unit complaints.

4. CODE 30, PACKAGE ROOM

In 2006, the number of package room grievances filed was 2,252 compared to 2,360 filed in 2005, a decrease of 108 grievances or 4.6%. Package room grievances accounted for 5.1% of all grievances filed, compared to the 5.2% filed in 2005, showing a decrease of .1% in this code.

Many of the package room complaints result from a difference in security staff and inmate interpretation of Departmental Directive #4911, entitled "Packages & Articles Sent or Brought to Facilities". The governing directive describes items permitted to be received and the provisions thereof. The package room complaints have not substantially changed. The issues include hot pots, typewriters, watches, sneakers, food items and musical instruments. In August 2005, the Package Room Directive #4911, was revised and streamlined. Facilities reported package room grievances challenging the new policies and procedures of the new directive. However, it is expected that the revision will provide a more clear clarification and interpretation of the items allowed through the package room. There has been no major impact on this code as a result of the revision.

Other issues still focus around an inmate's desire for items not allowed by directive because they are too valuable and present security concerns, and do not conform to size limitations. Other issues include permitted items that do not conform to other requirements of the package room directive, such as packaging for food products, colors of clothing/ undergarments/linens, the opening of package items to be searched and items that require approval of the Superintendent for receipt via special permit.

As in past years, the technological advancement in the design and variety of some allowable items results in their denial, since the item is essentially changed and does not conform to package room guidelines.

Package Room grievances were also affected by the S-Block and Upstate C.F. inmates as a result of their movement from a maximum security keeplock situation to an S-Block or Upstate C.F. The inmate, although not on a loss of packages disposition, falls under the Special Housing Unit (SHU) policies regarding the limitation of packages as outlined in Directive #4933.

The resulting desire for products unacceptable for receipt via the package room impacts the number of grievances filed in this category.

5. CODE 24, SPECIAL HOUSING UNITS

In 2006, the number of SHU grievances filed was 2,045 compared to 1,826 filed in 2005. This is an increase of 219 grievances or 12%. SHU accounted for 4.6% of all grievances filed, compared to 4.0% in 2004, an increase of .6%.

Grievance submissions from the S-Blocks are down 110 from 2005. Upstate C.F. and Southport C.F. combined showed a decrease of 1 grievance submission from 2005. Some inmates transferred to these units were coming from maximum security facilities where they were in keeplock status in a general population cell. As a condition of confinement, the inmates must follow the SHU policies consistent with Directive #4933, which limits property in the cell, visits, packages, inmate contact, etc. Therefore, they grieve all aspects of the SHU policies.

Many of these aspects include smoking policy, cell cleanup, Progressive Inmate Movement System (PIMS) level issues, food issues and library materials.

The grievances in this category deal with SHU issues and do not reflect the actual number of grievances filed from SHU.

CODE CLASSIFICATION SHEET - ALL FA PROGRAM SERVICES	2005	2006	% Change
1) Program Co	818	830	1.5%
2) Incentive Wage Allowance	474	418	-11.8%
3) Correspondence	1548	1589	2.6%
	122	85	-30.3%
4) Phone Home Program	467	433	-7.3%
5) Visiting		1065	3.1%
6) Guidance Unit/Counseling	1033		
7) Recreation (TV, Yard, Movies, Radio, etc.)	497	490	-1.4%
8) Adult Basic Education	85	73	-14.1%
9) GED	112	106	-5.4%
10) College Programs	15	12	-20.0%
11) Vocational Programs	69	125	81.2%
12) Work Assignments	262	253	-3.4%
13) Hobby Shop/Arts & Crafts	41	28	-31.7%
14) Volunteer Services	6	7	16.7%
15) Special Events/Inmate Organizations	147	115	-21.8%
(6) Religion	708	745	5.2%
17) Family Reunion Program	162	153	-5.6%
18) Media Review	315	322	2.2%
	138	153	10.9%
19) General Library		529	-6.0%
20) ASAT	563	529	-0.0%
HEALTH SERVICES	802	761	-5.1%
21) Dental			
22) Medical	8303	8193	-1.3%
22.1) HIPAA (Medical Records, Disclosure, etc.)	170	152	-10.6%
FACILITY OPERATIONS	2008	2012	0.492
23) Housing - Internal Block Affairs	3206	2913	-9.1%
23.1) Smoke Free Policy	41	37	-9.8%
24) Special Housing Units	1826	2045	12.0%
25) Search & Seizure/Frisks/Contraband	545	522	-4.2%
25.1) Strip Search	13	20	53.8%
25.2) Strip Frisk	34	34	0.0%
25.3) Pat Frisk (Female Inmates)	9	3	-66.7%
26) Keeplock Policy & Procedure	170	138	-18.8%
27) Tier I and II Policy & Procedure	508	409	-19.5%
28) Tier III Policy & Procedure	478	489	2.3%
29) Inmate Property	1396	1321	-5.4%
30) Package Room - #4911	2360	2252	-4.6%
31) Rules & Regulations	697	728	4.4%
ADMINISTRATIVE SERVICES	501	, 20	
32) Industry	65	71	9.2%
33) Personal Property Claims - #2733	438	393	-10.3%
34) State Issue - #3081 Clothing, #4009 Hyglene items.	890	630	-29.2%
	624	690	10.6%
35) Commissary			4.2%
36) Inmate Accounts	1012	1054	
37) Mess Hall	1515	1578	4.2%
38) Laundry	273	214	-21.6%
39) Facility Maintenance	581	470	-19.1%
COUNSEL	40.00	0.000	2.000
(0) Law Library	975	1001	2.7%
41) Legal Mail	379	331	-12.7%
42) Inmate Rights - Access/Courts/Counsel/Notary/etc.	599	557	-7.0%
43) Mandatory Court Surcharge EXECUTIVE DIRECTION	62	66	6.5%
44) Inmate Grievance Program	805	876	8.8%
45) Temporary Release Committee	61	45	-26.2%
46) Inter-Facility Transfers	265	265	0.0%
47) Grooming Standards	139	126	-9.4%
48) Inmate Liaison Committee	68	65	-4.4%
49) Staff Conduct	7116	7142	0.4%
	1338	1362	1.8%
50) Miscellaneous	45345	44484	-1.9%
Total			

ONEIDA HUB

Camp Georgetown Correctional Facility

There were 7 grievances filed in 2006, an increase from the 6 last year.

Code 49, Staff Conduct, had 4 grievances in 2006, a decrease from the 5 last year. These grievances alleged verbal harassment and unprofessionalism.

Camp Pharsalia Correctional Facility

There were 42 grievances filed in 2006, an increase from the 10 last year.

Code 49, Staff Conduct, had 12 grievances in 2006, an increase from the 5 last year. These grievances alleged verbal harassment and unprofessionalism.

Hale Creek Correctional Facility

There were 122 grievances filed in 2006, an increase from the 91 last year.

Code 22, Medical, had 34 grievances in 2006, an increase from the 22 last year. These grievances concerned medication refills, medication requests, referrals to specialists, x-rays, testing, medical records, and allegations of medical negligence.

Code 49, Staff Conduct, had 57 grievances in 2006, an increase from the 37 last year. These grievances alleged racial slurs, threats, and verbal abuse.

Marcy Correctional Facility

There were 601 grievances filed in 2006, an increase from the 600 last year.

Code 20, ASAT, had 58 grievances in 2006, an increase from the 19 last year. These grievances concerned transfer out of the facility after completion of ASAT, ASAT policies, and staff transition.

Code 22, Medical, had 154 grievances in 2006, a decrease from the 223 last year. These grievances concerned requests for physicians, outside specialists, testing, delays in medications, bottom bunks, permit and allegations of inadequate treatment.

Code 30, Package Room, had 29 grievances in 2006, an increase from the 23 last year. These grievances concerned searches of packages, missing items, and disallowed items.

Code 49, Staff Conduct, had 81 grievances in 2006, the same as last year. These grievances alleged verbal harassment, racial slurs, threats, and sexual pat frisks.

Mid-State Correctional Facility

There were 664 grievances filed in 2006, a decrease from the 713 last year.

Code 22, Medical, had 209 grievances in 2006, an increase from the 195 last year. These grievances concerned quality of care, medications, delay in care, and treatment.

Code 23, Housing-Internal Block Affairs, had 81 grievances in 2006, a decrease from the 92 last year. These grievances concerned mail distribution, cube standards, housing unit repairs which included shower reconstruction, and locker/storage bag issues.

Code 49, Staff Conduct, had 91 grievances in 2006, an increase from the 70 last year. These grievances alleged staff incompetence, verbal abuse, threats, and physical abuse.

Mohawk Correctional Facility

There were 589 grievances filed in 2006, a decrease from the 624 last year.

Code 20, ASAT, had 27 grievances in 2006, a decrease from the 28 last year. These grievances concerned program removal, prior credit, and insufficient time to complete the program.

Code 22, Medical, had 87 grievances in 2006, a decrease from the 106 last year. These grievances concerned medical treatment, second opinions, delays in care, requests to see the doctor or outside specialists, permit issues, accommodation requests and medication disputes.

Code 30, Package Room, had 53 grievances in 2006, an increase from the 21 last year. These grievances concerned denial of items and returned items.

Code 49, Staff Conduct, had 60 grievances in 2006, a decrease from the 99 last year. These grievances alleged staff incompetence, poor attitude, verbal abuse, inappropriate language, and physical abuse.

Oneida Correctional Facility

There were 444 grievances filed in 2006, an increase from the 416 last year.

Code 22, Medical, had 43 grievances in 2006, an increase from the 42 last year. These grievances concerned pain medications, x-rays/MRIs, medical transfers to flat facilities, delays in treatment, dorm placement, diagnostic testing, bottom bunk permits, and outside specialists.

Code 23, Housing-Internal Block Affairs, had 39 grievances in 2006, an increase from the 20 last year. These grievances concerned use of blankets during the day, sign out procedures, double bunking, showers, bathroom policy, cube inspections, dress code on unit, ice policy, honor dorm policy, and phone policy.

Code 49, Staff Conduct, had 94 grievances in 2006, an increase from the 81 last year. These grievances alleged verbal harassment, threats and retaliation.

Summit Shock Correctional Facility

There were 13 grievances filed in 2006, an increase from the 9 last year.

Code 49, Staff Conduct, had 10 grievances in 2006, an increase from the 3 last year. These grievances alleged verbal harassment, threats, racial slurs, damaged property, and mishandled property.

WATERTOWN HUB

Cape Vincent Correctional Facility

There were 269 grievances filed in 2006, a decrease from the 321 last year.

Code 22, Medical, had 35 grievances in 2006, a decrease from the 50 last year. The grievances concerned quality of care, delays in care, medical policies and procedures, medication issues and requests for specialty care.

Code 30, Package Room, had 12 grievances in 2006, a decrease from the 23 last year. These grievances concerned denied items, requests for grace periods and lost and damaged packages.

Code 49, Staff Conduct, had 77 grievances in 2006, a decrease from the 91 last year. These grievances alleged physical and verbal abuse, threats and staff incompetence.

Gouverneur Correctional Facility

Three were 903 grievances filed in 2006, an increase from the 821 last year.

Code 6, Guidance Unit, had 12 grievances in 2006, a decrease from the 24 last year. These grievances concerned program recommendations, classifications, accuracy of guidance files, negative correspondence and phone lists.

Code 22, Medical, had 122 grievances in 2006, an increase from the 121 last year. These grievances concerned the receipt of, and changes in, medications, quality of care, delays in care, requests for second opinions and specialty care.

Code 24, Special Housing Units, had 107 grievances in 2006, a decrease from the 114 last year. These grievances concerned counts, night lights, feed up procedures, radio system and enforcement of the rules and regulations.

Code 44, Inmate Grievance Program, had 38 grievances in 2006, an increase from the 19 last year. These grievances concerned access to investigative materials, confidentiality, grievance processing and policies and procedures.

Code 49, Staff Conduct, had 146 grievances in 2006, a decrease from the 148 last year. The allegations included verbal harassment, retaliation, threats and staff incompetence.

Ogdensburg Correctional Facility

There were 102 grievances filed in 2006, an increase from the 85 last year.

Code 22, Medical, had 19 grievances in 2006, an increase from the 15 last year. These grievances concerned quality of care and requests for special care.

Code 49, Staff Conduct, had 28 grievances in 2006, an increase from the 25 last year. These grievances alleged verbal harassment, threats, racial slurs and staff incompetence.

Riverview Correctional Facility

There were 522 grievances filed in 2006, the same as last year.

Code 22, Medical, had 83 grievances in 2006, a decrease from the 87 last year. These grievances concerned quality of care, special requests, medications, policies and procedures and delays in care.

Code 30, Package Room, had 57 grievances in 2006, an increase from the 47 last year. These grievances concerned disallowed items, destruction of items, weight accuracy, not receiving original containers, missing items, overcharging for postage and Package Room procedures.

Code 49, Staff Conduct, had 82 grievances in 2006, an increase from the 66 last year. . These grievances alleged incompetence, verbal abuse, threats, racial slurs and physical abuse.

Watertown Correctional Facility

There were 110 grievances filed in 2006, a decrease from the 165 last year.

Code 3, Correspondence, had 0 grievances in 2006, a decrease from the 6 last year.

Code 22, Medical, had 21 grievances in 2006, a decrease from the 39 last year. These grievances concerned specialized care, diets, delays in care and requests for outside consults.

Code 49, Staff Conduct, had 33 grievances in 2006, a decrease from the 36 last year. The grievances concerned allegations of incompetence, verbal abuse, threats, discrimination, and physical abuse.

CLINTON HUB

Adirondack Correctional Facility

There were 54 grievances filed in 2006, an increase from the 52 last year.

Code 21, Dental, had 5 grievances in 2006, an increase from the 1 last year. These grievances concerned dentures, repair of tooth and dissatisfaction with staff.

Code 22, Medical, had 12 grievances in 2006, an increase from the 11 last year. These grievances concerned delay in care, quality of care, medical procedures, medication and special requests.

Code 49, Staff Conduct, had 7 grievances in 2006, a decrease from the 9 last year. These grievances alleged physical abuse, discrimination, threats, staff incompetence and verbal abuse.

Altona Correctional Facility

There were 124 grievances filed in 2006, an increase from the 101 last year.

Code 22, Medical, had 13 grievances in 2006, an increase from the 9 last year. These grievances concerned consultation delays, medication issues, quality of care, a request for a bed board, program excuse and a hearing aid.

Code 30, Package Room, had 12 grievances in 2006, a decrease from the 20 last year. These grievances concerned missing items, tobacco being opened and the denial of a Sergeant's review, trimmers, meat, sweat suit and sneakers.

Code 49, Staff Conduct, had 26 grievances in 2006, an increase from the 18 last year. These grievances alleged physical abuse, threats, verbal abuse, staff incompetency, and sexual harassment.

Bare Hill Correctional Facility

There were 746 grievances filed in 2006, an increase from the 676 last year.

Code 16, Religion, had 19 grievances in 2006, an increase from the 10 last year. These grievances concerned forms being placed in dorms, participation in services, forced to shave beard, removal of instruments from the Chapel, family not allowed at festival, Jumah, denied attendance at funeral, request to smudge (Native American), ASAT/ART is against religion, Shiite Muslim facilitator, religious needs not being met, change faith, and that the state supply food for ceremonies.

Code 22, Medical, had 184 grievances in 2006, an increase from the 122 last year. These grievances concerned quality of care, delay in care, procedures, medication and special requests.

Code 30, Package Room, had 20 grievances in 2006, a decrease from the 39 last year. These grievances concerned shampoo in a non-clear bottle, place ingredient label on storage bag, donations go to Muslims, package improperly processed or returned, not given a Sergeant's

review, denied pumpkin seeds, watch with glowing hands, crayola markers, snack clusters, scientific calculator, refrigerated items, and trimmers.

Code 49, Staff Conduct, had 191 grievances in 2006, a decrease from the 242 last year. These grievances alleged threats, staff incompetence, verbal, physical abuse, and racial slurs.

Camp Gabriels Correctional Facility

There were 9 grievances filed in 2006, a decrease from the 14 last year.

Code 22, Medical, had 4 grievances in 2006, an increase from the 0 last year. These grievances alleged untimely treatment, medical restriction and inadequate care.

Code 30, Package Room, had 2 grievances filed in 2006, an increase from the 1 last year. These grievances concerned the delay of receiving a receipt and mailing out disallowed items.

Code 49, Staff Conduct, had 2 grievances in 2006, a decrease from the 5 last year. These grievances alleged threats and harassment.

Chateaugay Correctional Facility

There were 5 grievances filed in 2006, a decrease from the 58 last year.

Code 49, Staff Conduct, had 4 grievances in 2006, a decrease from the 26 last year. These grievances alleged threats, verbal abuse, unprofessional comments, and unprofessional conduct.

Clinton (Main) Correctional Facility

There were 1,786 grievances filed in 2006, a decrease from the 1,823 last year.

Code 22, Medical, had 298 grievances in 2006, a decrease from the 348 last year. These grievances concerned quality of care, delay in care, denied outside consultations, medical procedures, medication issues, and special medical requests for footwear, and eye care.

Code 30, Package Room, had 119 grievances in 2006, an increase from the 91 last year. These grievances concerned the return address needing a complete first and last name, grace period for a denied package, postage, callout, status of package, denial of walk-man, cigars, chain, two-tone boots, hot pot, lamp, radio, trimmers, and the opportunity to review a label.

Code 36, Inmate Accounts, had 124 grievances in 2006, an increase from the 74 last year. These grievances concerned a copy of a disbursement, excessive encumbrances, missing funds, deposit money in account, money order, refund account, status of stop payment requests, check being held, delay on money receipts, account status, copy of statement, unauthorized deduction, overcharged for surcharge, verify funds, and discrepancy on the balance of the account.

Code 49, Staff Conduct, had 71 grievances in 2006, a decrease from the 131 last year. These grievances alleged threats, physical abuse, racial slurs, verbal abuse, and staff incompetence.

Clinton (Annex) Correctional Facility

There were 300 grievances filed in 2006, an increase from the 255 last year.

Code 22, Medical, had 45 grievances in 2006, a decrease from the 57 last year. These grievances concerned quality of care, delay in care, medication, bottom bunk permits, hearing aids, contact lenses and invalid status.

Code 30, Package Room, had 13 grievances in 2006, an increase from the 11 last year. These grievances concerned the denial to review a destroyed item, and the denial of cosmetics, a beard trimmer, shrimp and drafting pens.

Code 49, Staff Conduct, had 86 grievances in 2006, a decrease from the 95 last year. These grievances alleged physical abuse, threats, verbal abuse, and staff incompetency.

Franklin Correctional Facility

There were 592 grievances filed in 2006, an increase from the 492 last year.

Code 22, Medical, had 168 grievances in 2006, an increase from the 81 last year. These grievances concerned quality of care, delay in seeing the Doctor and consultations, medical procedures, medication and special requests.

Code 30, Package Room, had 15 grievances in 2006, a decrease from the 22 last year. These grievances concerned the processing of packages, package given to the wrong inmate, mailing the packages, denial of items and location of packages.

Code 49, Staff Conduct, had 141 grievances in 2006, an increase from the 120 last year. These grievances alleged verbal abuse, staff incompetency, threats, sexual harassment, racial slurs and physical abuse.

Lyon Mountain Correctional Facility

There were 48 grievances filed in 2006, an increase from the 31 last year.

Code 22, Medical, had 6 grievances filed in 2006, an increase from the 0 last year. These grievances concerned requests to see a specialist, hearing test, repair a hole in the ear, and see the Doctor.

Code 30, Package Room, had 7 grievances in 2006, an increase from the 2 last year. These grievances concerned postage, reimbursement, the denial of meat, sausage, and Air Nike sneakers.

Code 49, Staff Conduct, had 15 grievances in 2006, an increase from the 6 last year. These grievances alleged harassment, retaliation, verbal abuse, staff disrespectful, threats, denied prayer, and the bathroom.

Upstate Correctional Facility

There were 3,626 grievances filed in 2006, an increase from the 3,531 last year.

Code 22, Medical, had 793 grievances in 2006, an increase from the 791 last year. These grievances concerned medical procedures, quality of care, delay in care, denied outside consultations, medication and special medical requests.

Code 22, Medical, had 793 grievances in 2006, an increase from the 791 last year. These grievances concerned medical procedures, quality of care, delay in care, denied outside consultations, medication and special medical requests.

Code 23, Housing-Internal Block Affair, had 13 grievances filed in 2006, a decrease from the 233 last year. These grievances concerned denied sweatshirts, night light procedure, denied bathroom, cell not opened, call out, shower schedule not being followed, denied keep lock exercise, storage buckets, and shower rails. The decrease is attributed to a change in coding by the IGP Supervisor. Previously, both Cadre and SHU grievances were reported under Code 23, inflating the numbers. Now only Cadre grievances are coded 23.

Code 24, Special Housing Unit, had 395 grievances in 2006, an increase from the 262 last year. These grievances concerned denial of cell cleanup, headphones, matches, nail clippers, toilet paper, exercise, meals, announcements, time to shave, laundry, scouring powder to scrub shower, cell change, problems with cell mate, night lights, and cell repairs.

Code 49, Staff Conduct, had 807 grievances in 2006, an increase from the 653 last year. These grievances alleged threats, physical abuse, racial slurs, threats, verbal abuse, staff incompetence, food tampering, destruction of property and mail tampering.

SULLIVAN HUB

Eastern Correctional Facility

There were 659 grievances filed in 2006, a decrease from the 895 last year.

Code 20, ASAT, had 46 grievances in 2006, a decrease from the 73 last year. These grievances concerned credit for RSAT time, removal of bad evaluations, referral to ASAT, placement in RSAT, removal from program, and program policy & procedure regarding privileges.

Code 22, Medical, had 101 grievances in 2006, a decrease from the 118 last year. These grievances concerned medical treatment, medication renewal/discontinuation/dispensing, medical records, repair of hearing aids, surgery, specialists, denial of treatment, gloves, physical therapy, x-rays, boots, eye exams, braces, and permits.

Code 49, Staff Conduct, had 112 grievances in 2006, a decrease from the 235 last year. These grievances alleged racial slurs, retaliation, sexual abuse, verbal abuse, discrimination, threats, intimidation, and abuse.

Mid-Orange Correctional Facility

There were 153 grievances filed in 2006, a decrease from the 348 last year.

Code 22, Medical, had 19 grievances in 2006, a decrease from the 137 last year. These grievances concerned medical treatment, cell study, specialists, braces, medications, emergency sick call, permits, denial of treatment, lotion, and second opinions. Grievances decreased because new nursing staff were hired, including a new Nurse Administrator.

Code 23, Housing-Internal Block Affairs, had 8 grievances in 2006, a decrease from the 19 last year. These grievances concerned combination locks, housing moves, gloves for cleaning, damaged property, asbestos tiles, and guard rails on bunk beds.

Code 49, Staff Conduct, had 45 grievances in 2006, an increase from the 25 last year. These grievances alleged verbal abuse, verbal threats, retaliation, abuse of authority, and racial remarks.

Otisville Correctional Facility

There were 297 grievances filed in 2006, a decrease from the 394 last year.

Code 22, Medical, had 58 grievances in 2006, a decrease from the 67 last year. These grievances concerned bottom bunks, bus passes, medical transfers, testing, medications, specialist recommendations, access to doctors, infirmary housing, and quality of health care.

Code 30, Package Room, had 61 grievances in 2006, an increase from the 57 last year. These grievances concerned items labeled "frozen", allowable items, notification to visitors of items to be picked up, package room hours, postage charges, reimbursement for spoiled food, and hobby craft/permit items.

Code 49, Staff Conduct, had 10 grievances in 2006, a decrease from the 27 last year. These grievances alleged improper pat frisks, racial slurs, retaliation, verbal abuse, threats, and inappropriate hand gestures.

Shawangunk Correctional Facility

There were 849 grievances filed in 2006, a decrease from the 984 last year.

Code 22, Medical, had 177 grievances in 2006, an increase from the 166 last year. These grievances concerned timely medication refills, denial of sick call, specialists, wheelchair repairs, permits, changes in medications, and proper medical treatment.

Code 23, Housing-Internal Block Affairs, had 93 grievances in 2006, an increase from the 40 last year. These grievances concerned single cells, Close Supervision Unit (CSU) placement, timely lock in/out, denial of recreation, showers, and call outs. There is no known reason for the increase, although it is noted that 27 of these grievances were resolved prior to the IGRC hearing. Many of the issues were also maintenance related. The number of maintenance grievances, Code 39 decreased this month by 22.

Code 30, Package Room, had 59 grievances in 2006, a decrease from the 103 last year. These grievances concerned missing items, denials of watches, calculators, sneakers, and boots.

Code 49, Staff Conduct, had 84 grievances in 2006, a decrease from the 93 last year. These grievances alleged retaliation, pat frisk harassment, verbal threats, and profanity.

Sullivan Correctional Facility

There were 682 grievances filed in 2006, an increase from the 592 last year.

Code 22, Medical, had 124 grievances in 2006, an increase from the 94 last year. These grievances concerned second opinions, surgery, doctors, MRIs, specialist recommendations, and medical treatment.

Code 23, Housing-Internal Block Affairs, had 46 grievances in 2006, an increase from the 25 last year. These grievances concerned double celling, block shower procedures, and requests to change block policy & procedure.

Code 30, Package Room, had 38 grievances in 2006, a decrease from the 39 last year. These grievances concerned flame resistant blankets, rugs, clear electronics, and denial of items.

Code 49, Staff Conduct, had 78 grievances in 2006, an increase from the 70 last year. These grievances alleged threats, verbal harassment, profanity, retaliation, racial slurs, and assault.

Ulster Correctional Facility

There were 61 grievances filed in 2006, an increase from the 50 last year.

Code 49, Staff Conduct, had 18 grievances in 2006, an increase from the 15 last year. These grievances alleged verbal abuse, cube frisks, physical abuse, destroyed ID card, obscene language, and racial remarks.

Wallkill Correctional Facility

There were 436 grievances filed in 2006, a decrease from the 484 last year.

Code 6, Guidance Unit/Counseling, had 21 grievances in 2006, an increase from the 12 last year. These grievances concerned adding telephone numbers, therapeutic programming, counselor changes, merit time status, emergency phone calls, security classification, and quarterly reviews.

Code 22, Medical, had 70 grievances in 2006, an increase from the 68 last year. These grievances concerned doctors, bottom bunks, medical treatment, restrictions, blood pressure checks, MRIs, emergency sick call, test results, OMH, nicotine patch, eye exams, orthopedic sneakers, braces, surgery, and medical transfer.

Code 30, Package Room, had 26 grievances in 2006, a decrease from the 31 last year. These grievances concerned lost/missing items, refrigerated items, sneakers, book tapes, view disallowed items, watches, guitar strap and keyboards, reimbursement for postage, boots, shorts, belts, drum machines, tax forms, and disposal options.

Code 49, Staff Conduct, had 74 grievances in 2006, a decrease from the 102 last year. These grievances alleged verbal harassment, abusive/obscene language, abuse of authority, physical contact, destruction of personal property, discrimination, inappropriate comments, threats, urine tampering, and unprofessional conduct.

Woodbourne Correctional Facility

There were 230 grievances filed in 2006, a decrease from the 298 last year.

Code 22, Medical, had 61 grievances in 2006, a decrease from the 101 last year. These grievances concerned medical care, outside appointments, medications, and permits.

Code 23, Housing-Internal Block Affairs, had 31 grievances in 2006, an increase from the 13 last year. These grievances concerned food storage bags in unit refrigerators, staffing on units, cell searches, and excessive moves.

Code 30, Package Room, had 16 grievances in 2006, the same as last month. These grievances concerned denial of items, delays in sending out items, proper postage, and special handling.

Code 49, Staff Conduct, had 18 grievances in 2006, the same as last year. These grievances alleged harassment, and retaliatory misbehavior reports.

GREEN HAVEN HUB

Beacon Correctional Facility

There were 127 grievances filed in 2006, an increase from the 73 last year.

Code 22, Medical, had 28 grievances in 2006, an increase from the 18 last year.

Grievance issues included course of treatment, sick call, medication, wanting to see the Doctor, and access to specialists.

Code 23, Housing Internal Block Affairs, had 28 grievances in 2006, an increase from 15 last year. Issues included staff speaking loudly through the night, not following facility policy, not following department policy, not getting inmates to call outs, disputes regarding mandatory clean up in housing units, and security rounds.

Bedford Hills Correctional Facility

There were 436 grievances filed in 2006, a decrease from the 438 last year.

Code 22, Medical, had 44 grievances in 2006, a decrease from the 63 last year. Grievance issues concerned course of treatment, follow up appointments, and medication.

Code 23, Housing-Internal Block Affairs, had 44 grievances in 2006, an increase from the 19 last year. These grievances concerned being denied free module, improper cell search, no escorts for keeplock inmates, and a rodent problem.

Code 31, Rules and Regulations, had 93 grievances in 2006, an increase from the 50 last year. Grievances concerned complaints of security staff not following standard operating procedures, the ten minute movement, change of memorandums, wanting to carry water bottles, denied funeral trip, privacy curtain, review of video cameras, revision of dress code, sign in/out sheets, pre hearing confinement, securing of cells subsequent to morning movement, officer chewing gum, outside trip policy, and keeplock showers.

Code 49, Staff Conduct, had 86 grievances in 2006, a decrease from the 136 last year. Grievance allegations included threats, improper use of force, and inappropriate physical contact.

Downstate Correctional Facility (Reception)

There were 494 grievances filed in 2006, an increase from the 369 last year.

Code 22, Medical, had 50 grievances in 2006, an increase from the 37 last year. Grievance issues included continuation of previously provided treatment, deferring non-emergency treatment until transfer, disputes of restrictions on medical permits (canes and footwear), and delays in receiving treatment from outside providers.

Code 23, Housing-Internal Block Affairs, had 43 grievances in 2006, an increase from the 34 last year. The grievances concerned shortages of block supplies, a mirror, matches, shower, housing unit temperatures, denied recreation, and keeplock recreation.

Code 49, Staff Misconduct, had 65 grievances in 2006, an increase from the 51 last year. Grievances alleged verbal harassment, incompetence, assault, and racial discrimination.

Downstate Correctional Facility (Cadre)

There were 89 grievances filed in 2006, a decrease from the 117 last year.

Code 22, Guidance had 18 grievances in 2006, an increase from the 9 last year. Grievance issues included restriction from recreation, lack of work restrictions, and problems that occurred during sick call encounters.

Code 30, Package Room, had 18 grievances in 2006, a decrease from 30 last year. Issues included denial of sneakers, boots, missing items, overcharging for postage, and requests for a supervisor's review.

Code 49, Staff Misconduct, had 18 grievances in 2006, a decrease from the 31 last year. Grievances alleged verbal harassment, assault, and racial discrimination.

Fishkill Correctional Facility

There were 1,371 grievances filed in 2006, a decrease from the 1,448 last year.

Code 3, Correspondence, had 53 grievances in 2006, an increase from the 27 last year. Grievances concerned untimely delivery of mail, delay in processing money orders, and disputes on the processing of certified mail.

Code 16, Religion, had 14 grievances in 2006, a decrease from the 29 last year. Grievances issues included Ramadan meals, Kosher diets and space for Shiite Muslims.

Code 22, Medical, had 205 grievances in 2006, a decrease from the 241 last year. Grievance issues included medication, course of treatment, Managed Care (podiatry, MRI, ENT, Cat Scans, Physical Therapy), change of provider, access to provider, medication, and apparatus (footwear, back brace, eyeglasses, wheel chair). Other issues included allegations of ignored sick call requests, delay in care, confidentiality violations, bugs in the dialysis unit, and various RMU issues.

Code 24, Special Housing, had 207 grievances in 2006, an increase from the 145 last year. S-Block inmates filed 159 of these grievances. Issues included correspondence, visiting, guidance, recreation, religion, general library, inmate property, SHU policy and procedure, state issue, flat work, laundry, commissary, mess hall, legal mail, grooming standards, and law library. Other issues included PIMS level changes, cleaning supplies, name tags for staff, double bunking, announcements in block, and heat in cells.

Code 30, Package Room, had 101 grievances in 2006, a decrease from 110 last year. Grievance issues included disallowed footwear, processing of packages, lost or stolen packages, postage, and packages returned to sender.

Code 49, Staff Conduct, had 227 grievances in 2006, an increase from the 186 last year (53 from S-block inmates). Grievances included allegations of threats, sexual discrimination,

racial slurs, destruction of property, inappropriate comments, ignored medical condition, wrong medication dispensed, false misbehavior reports, and retaliation by staff.

Green Haven Correctional Facility

There were 3,135 grievances filed in 2006, an increase from the 2,925 last year.

Code 6, Guidance and Counseling, had 110 grievances filed in 2006, an increase from the 74 last year. These grievances concerned access to counselors, change of counselor, and updating phone lists.

Code 37, Mess Hall, had 92 grievances filed in 2006, an increase from the 63 filed last year. Grievances concerned portion size, wanting a special diet, and cold food in SHU.

Code 22, Medical, had 479 grievances in 2006, an increase from the 421 last year. Grievance issues included change of provider, second opinion, medication, access to specialists, Milburn Consent Decree, and course of treatment.

Code 30, Package Room, had 447 grievances in 2006, an increase from the 322 last year. Grievance issues included denial of items: sneakers, boots, radios, clothing (due to colors, logos, and materials), missing packages, opening packaging and transferring contents into clear bags, shipping charges, art supplies, keyboards, destruction of property, and completion of disposal forms.

Code 35, Commissary, had 110 grievances filed in 2006, an increase from the 75 last year. These grievances concerned wanting new items, special buy requests, and finishing the commissary run.

Code 44, Inmate Grievance Program, had 65 grievances in 2006, an increase from the 36 last year. Grievances concerned issues with timeliness, coding, and investigations of grievances.

Code 49, Staff Conduct, had 296 grievances in 2006, an increase from the 289 last year. Grievance allegations included unprofessional conduct, retaliation, assault, and inappropriate pat frisks.

Taconic Correctional Facility

There were 74 grievances filed in 2006, an increase from the 72 last year.

Code 22, Medical, had 18 grievances in 2006, an increase from the 6 last year. Grievance issues included course of treatment issues, access to outside health care providers, medication, quality of treatment, and sick call.

Code 31, Rules and Regulations, had 11 grievances filed in 2006 an increase from the 8 last year. Grievances concerned staff not following the standard operating procedures, directives, and memorandums.

Code 49, Staff Conduct, had 23 grievances in 2006, a decrease from the 29 last year. Grievances alleged verbal harassment, racial discrimination, physical assault, and sexual harassment.

GREAT MEADOW HUB

Coxsackie Correctional Facility

There were 1,090 grievances filed in 2006, an increase from the 883 last year.

- Code 18, Media Review, had 40 grievances in 2006, an increase from the 13 last year. These grievances concerned wanting publications on time, staples in magazine covers, lost magazines, and wanting Directive #4572 followed.
- Code 21, Dental, had 27 grievances in 2006, an increase from the 13 last year. These grievances concerned waiting to see a dentist, wants tooth filled, to see another dentist, and improper care.
- Code 22, Medical, had 170 grievances in 2006, an increase from the 103 last year. Grievance issues concerned wanting a medical permit, sick call procedures, access to providers, specialty care requests, medication, and course of treatment.
- Code 23, Housing-Internal Block Affairs, had 49 grievances in 2006, an increase from the 25 last year. These grievances concerned daily supplies, double bunking, showers, talking on the gate and issuance of hot water and razors.
- Code 30, Package Room, had 66 grievances in 2006, an increase from the 40 last year. These grievances concerned wanting a package found, missing items, rug issued, antenna, and headphones.
- Code 49, Staff Conduct, had 307 grievances in 2006, an increase from the 273 last year. Grievance allegations included racial remarks, inappropriate language, threats, denial of property and privileges, and assault.

Great Meadow Correctional Facility

There were 2,136 grievances filed in 2006, a decrease from the 2,364 last year.

- Code 22, Medical, had 500 grievances in 2006, an increase from the 444 last year. The grievances in this area regarded alleged delays in seeing facility medical staff, access to outside specialists, medication requests, special permits, sick call, and course of treatment.
- Code 23, Housing-Internal Block Affairs, had 173 grievances in 2006, a decrease from the 219 last year. These grievances concerned delivery of mail, supplies, call outs, block temperatures, and cell clean up.
- Code 24, Special Housing, had 212 grievances in 2006, an increase from the 147 last year. These grievances concerned denial of exercise, call outs, mail delays, cell clean up, and showers.
- Code 49, Staff Conduct, had 169 grievances in 2006, a decrease from the 192 last year. These grievances alleged physical abuse, threats, verbal abuse, and staff incompetence.

Greene Correctional Facility

There were 194 grievances filed in 2006, a decrease from the 253 last year.

Code 22, Medical, had 34 grievances in 2006, a decrease from the 46 last year. Grievance issues included medication procedures, medication issues, delay in care, quality of care, and special medical requests.

Code 49, Staff Conduct, had 77 grievances in 2006, a decrease from the 111 last year. Grievance allegations included threats, physical abuse, assault, unprofessional conduct, racial slurs, and verbal abuse.

Hudson Correctional Facility

There were 30 grievances filed in 2006, a decrease from the 45 last year.

Code 49, Staff Conduct, had 18 grievances in 2006, a decrease from the 34 last year. Grievance allegations included unprofessional conduct, racial slurs, verbal abuse, and threats.

Moriah Shock Incarceration Facility

There were 0 grievances filed in 2006, the same as last year.

Mt. McGregor Correctional Facility (Medium)

There were 87 grievances filed in 2006, an increase from the 64 last year.

Code 22, Medical, had 10 grievances in 2006, a decrease from the 14 last year. These grievances concerned prescriptions, special permits, and wanting to see a doctor.

Code 34, State Issue Items, had 5 grievances in 2006, an increase from the 1 last year. These grievances concerned the sizes of items issued and charges associated with the altering of clothing.

Code 49, Staff Conduct, had 22 grievances in 2006, an increase from the 12 last year. The grievances alleged verbal harassment, retaliation by writing misbehavior reports, and racial discrimination.

Mt. McGregor (Minimum) Correctional Facility

There were 2 grievances filed in 2006, an increase from the 1 last year.

Code 49, Staff Conduct, had 1 grievance in 2006, the same as last year. This grievance regarded an allegation of verbal harassment.

Washington Correctional Facility

There were 138 grievances filed in 2006, an increase from the 99 last year.

Code 6, Guidance Unit/ Counseling, had 12 grievances in 2006, an increase from the 3 last year. These grievances concerned the issuance of certificates upon completion of ART, earned eligibility, etc.

Code 22, Medical, had 12 grievances in 2006, an increase from the 9 last year. These grievances concerned quality of care, delay in care, medical procedures and special medical requests.

Code 41, Legal Mail, had 8 grievances in 2006, an increase from the 1 last year. These grievances concerned legal mail notification and distribution.

Code 44, Inmate Grievance Program, had 7 grievances in 2006, an increase from the 0 last year. These grievances concerned availability of grievance forms, challenging the IGP Supervisor's decision that a grievance was untimely, not filing grievances, challenging IGRC staff member participation, and request for report information.

Code 49, Staff Conduct, had 30 grievances in 2006, a decrease from the 34 last year. These grievances alleged racial slurs, physical abuse, verbal abuse, threats, and staff incompetence.

ELMIRA HUB

Auburn Correctional Facility

There were 2,732 grievances filed in 2006, an increase from the 2,364 last year.

Code 22, Medical, had 439 grievances in 2006, an increase from the 355 last year. These grievances concerned quality of care, delays in receiving care, and medication.

Code 24, Special Housing Units, had 162 grievances in 2006, an increase from the 142 last year. These grievances concerned access to supplies, cell cleaning procedures, access to sick call, use of restraints, and shower procedures.

Code 29, Inmate Personal Property, had 184 grievances in 2006, an increase from the 103 last year. These grievances concerned property lost in transit, damaged in cell property, stolen property, and disposal of disallowed property.

Code 49, Staff Conduct, had 537 grievances in 2006, a decrease from 590 last year. These grievances alleged verbal, physical, and sexual abuse, and denial of privileges.

Butler (Minimum) Correctional Facility

There were 44 grievances filed in 2006, an increase from the 35 last year.

Code 22, Medical, had 6 grievances in 2006, the same as last year. These grievances concerned quality of care and access to outside specialists.

Code 49, Staff Conduct, had 20 grievances in 2006, an increase from the 13 last year. These grievances alleged verbal abuse, retaliatory misbehavior reports, and unprofessionalism by staff.

Butler (ASACTC) Correctional Facility

There were 62 grievances filed in 2006, an increase from the 45 last year.

Code 37, Mess Hall, had 10 grievances in 2006, an increase from the 3 last year. These grievances concerned special diets and food portions.

Code 49, Staff Conduct, had 24 grievances in 2006, an increase from the 11 last year. These grievances alleged verbal abuse, physical assault, and unprofessional behavior by staff.

Cayuga Correctional Facility

There were 445 grievances filed in 2006, an increase from 345 last year.

Code 22, Medical, had 64 grievances in 2006, a decrease from the 70 last year. These grievances concerned quality of care, medication, access to sick call, and outside specialist consultations.

Code 24, Special Housing Units, had 39 grievances in 2006, an increase from the 36 last year. These grievances concerned delivery of supplies, disallowed personal property, cell cleaning procedures, access to recreation, and showers.

Code 30, Package Room, had 25 grievances in 2006, a decrease from the 29 last year. These grievances concerned damaged packages, disallowed items, and delays in processing packages.

Code 37, Mess Hall, had 24 grievances in 2006, an increase from the 12 last year. These grievances concerned the Cold Alternative Diet (CAD), temperature of food, and portion sizes.

Code 49, Staff Conduct, had 77 grievances in 2006, an increase from the 46 last year. These grievances alleged verbal abuse, assault, and denial of privileges. This increase appears directly related to the increase in population housed in S-Block, 180 to 190 inmates in 2006, an increase from the 150 to 160 last year.

Elmira Correctional Facility

There were 2,189 grievances filed in 2006, an increase from the 1,913 last year.

Code 22, Medical, had 400 grievances in 2006, an increase from the 352 last year. These grievances concerned quality of care, delays in care, access to sick call, medication, and outside specialists.

Code 23, Housing-Internal Block Affairs, had 232 grievances in 2006, an increase from the 220 last year. These grievances concerned call out procedures, electricity outages, access to recreation, water being turned off, and personal property limits.

Code 37, Mess Hall, had 169 grievances in 2006, an increase from the 135 last year. These grievances concerned the Cold Alternative Diet, menu substitutions, portions, and meal temperature.

Code 49, Staff Conduct, had 219 grievances in 2006, a decrease from the 241 last year. These grievances alleged verbal abuse, assault, threats, and false misbehavior reports.

Five Points Correctional Facility

There were 2,371 grievances filed in 2006, an increase from the 2,181 last year.

Code 22, Medical, had 332 grievances in 2006, a decrease from the 341 last year. These grievances concerned access to sick call, medication, specialist consultations, quality of care, and delays in receiving care.

Code 23, Housing-Internal Block Affairs, had 185 grievances in 2006, a decrease from the 237 last year. These grievances concerned cell searches, double celling, access to recreation, denial of supplies, and personal property limits.

Code 24, Special Housing Units, had 150 grievances in 2006, an increase from the 140 last year. These grievances concerned use of restraints, access to sick call, shower procedures, daily exercise, and distribution of supplies.

Code 37, Mess Hall, had 130 grievances in 2006, an increase from the 101 last year. These grievances concerned the Cold Alternative Diet (CAD), portions, food temperatures, and substitutions.

Code 49, Staff Conduct, had 465 grievances in 2006, an increase from the 267 last year. These grievances alleged threats, verbal abuse, racial slurs, sexual harassment, and assault by staff. One inmate filed 80 staff conduct grievances.

Monterey Shock Correctional Facility

There were 0 grievances filed in 2006, the same as last year.

Southport Correctional Facility

There were 3,515 grievances filed in 2006, a decrease from the 3,611 last year.

Code 22, Medical, had 924 grievances in 2006, an increase from the 894 last year. These grievances concerned access to sick call, quality of care, denial of necessary care, medication, delays in receiving treatments, lack of confidentiality, reasonable accommodations requests, and specialist appointments.

Code 23, Housing-Internal Block Affairs, had 446 grievances in 2006, a decrease from the 509 last year. These grievances concerned shower procedures, headphones, denial of daily exercise, access to supplies, cell cleaning, release for call outs, and delivery of meals.

Code 49, Staff Conduct, had 319 grievances in 2006, an increase from the 295 filed last year. These grievances alleged verbal abuse, assault, lying on misbehavior reports, sexual misconduct, retaliatory denial of services, and racial slurs.

Willard Drug Treatment Campus

There were 15 grievances filed in 2006, an increase from the 5 last year.

Code 22, Medical, had 6 grievances in 2006, an increase from the 1 last year. These grievances concerned denial of care, delays in receiving care, and quality of care.

Code 49, Staff Conduct, had 8 grievances in 2006, an increase from the 3 last year. These grievances alleged verbal abuse, negligence, threats, and unprofessional behavior by staff.

NEW YORK CITY HUB

Arthur Kill Correctional Facility

There were 394 grievances filed in 2006, a decrease from the 1,053 last year.

Code 22, Medical, had 108 grievances in 2006, a decrease from the 253 last year. These concerned quality of care, treatment, requests to see a specialist, medication, sick call, and permits.

Code 30, Package Room, had 24 grievances in 2006, a decrease from the 77 last year. These grievances concerned the denial of items and a sergeant's review.

Code 49, Staff Conduct, had 55 grievances in 2006, a decrease from the 133 last year. These grievances alleged verbal abuse, staff incompetency, physical abuse, threats, and dorm moves.

Bayview Correctional Facility

There were 66 grievances filed in 2006, a decrease from the 74 last year.

Code 20, ASAT, had 6 grievances filed, an increase from the 0 last year. These grievances dealt with credited hours from previous facilities and being disciplined for not following the rules and regulations.

Code 22, Medical, had 18 grievances in 2006, an increase from the 16 last year. These concerned renewal of prescriptions, requests to see a Doctor, be dealt with professionally, and a permit for an extra mattress.

Code 30, Package Room, had 4 grievances in 2006, an increase from the 3 last year. These grievances concerned postage, the denial of hollow audio ear buds, candy wrapped in foil, and a radio with a rubber antenna.

Code 49, Staff Conduct, had 25 grievances in 2006, a decrease from the 30 last year. These grievances alleged verbal abuse, unprofessionalism, and abuse of authority.

Edgecombe Correctional Facility

There were 0 grievances filed in 2006, the same as last year.

Fulton Correctional Facility

There was 1 grievance filed in 2006, a decrease from the 2 last year.

Lincoln Correctional Facility

There were 0 grievances filed in 2006, a decrease from the 1 last year.

Queensboro Correctional Facility

There were 16 grievances filed in 2006, an increase from the 13 last year.

Code 33, Personal Property, had 4 grievances filed in 2006, an increase from the 0 last year. These grievances concerned property being lost while in transit and a request for an investigation.

Code 49, Staff Conduct, had 8 grievances filed in 2006, an increase from the 1 last year. These grievances alleged harassment, false misbehavior reports, and threats.

Sing Sing Correctional Facility

There were 996 grievances filed in 2006, a decrease from the 1,275 last year.

Code 22, Medical, had 236 grievances in 2006, an increase from the 205 last year. These grievances concerned denial of outside specialist recommendations, medication, see a specialist, treatment, feed up pass, shower pass, competent interpreter, and medical policies.

Code 30, Package Room, had 48 grievances in 2006, a decrease from the 72 last year. These grievances concerned disallowed items, hermetically sealed packages being opened, missing items, missing packages and denial of items.

Code 49, Staff Conduct, had 172 grievances in 2006, a decrease from the 252 last year. These grievances alleged threats, physical assault, verbal abuse, and intimidation.

WENDE HUB

Albion Correctional Facility

There were 384 grievances filed in 2006, an increase from the 255 last year.

Code 20, ASAT, had 14 grievances in 2006, an increase from the 0 last year. The increase is attributed to unsatisfactory evaluations and removals from the program. These grievances concerned removal from the program, assignment to the program and the use of the bathroom during program hours.

Code 22, Medical, had 54 grievances in 2006, an increase from the 26 last year. These grievances concerned inadequate care, medications, requests for specialty care and facility doctor appointments.

Code 24, Special Housing Units, had 15 grievances in 2006, a decrease from the 27 last year. These grievances concerned exercise, hygiene, meals and property.

Code 30, Package Room, had 33 grievances filed in 2006, an increase from the 2 last year.

Code 49, Staff Conduct, had 121 grievances in 2006, a decrease from the 144 last year. These grievances alleged verbal harassment, profanity, voyeurism, the use of physical force and threats.

Attica Correctional Facility

There were 1,460 grievances filed in 2006, a decrease from the 1,805 last year.

Code 22, Medical, had 157 grievances in 2006, a decrease from the 222 last year. These grievances concern medications, incorrect treatments, requests for facility doctor appointments, questions regarding the doctors determinations, and allegations of mistreatment by medical staff.

Code 30, Package Room, had 76 grievances in 2006, an increase from the 65 last year. These grievances concerned the receipt of packages, disallowed items, lost items and disposal of property.

Code 35, Commissary, had 23 grievances in 2006, a decrease from the 71 last year. These grievances concern out of stock items, overcharges, charged for items not received, scheduling conflicts resulting from payroll not posting to inmate accounts and being made available for commissary purchases in time.

Code 49, Staff Conduct, had 202 grievances in 2006, an increase from the 192 last year. These grievances concerned allegations of physical assault, verbal abuse, sexual harassment, discrimination and threats.

Buffalo Correctional Facility

There were 3 grievances filed in 2006, an increase from the 2 last year.

Collins Correctional Facility

There were 891 grievances filed in 2006, an increase from the 853 last year.

Code 16, Religion, had 20 grievances in 2006, an increase from the 10 last year. These grievances concerned changes of religion, showering before Juma, emergency phone calls, Ramadan, supplies for Native Americans, Jewish services and CAD meals.

Code 22, Medical, had 234 grievances in 2006, an increase from the 229 last year. These grievances concerned quality of care, delay in care, medical procedures, medication, outside consult requests and HIPAA.

Code 27, Tier I & II Policy and Procedure, had 18 grievances in 2006, a decrease from the 30 last year. The majority of these grievances were from the S-Block and challenged the hearing process.

Code 44, Inmate Grievance Program, had 10 grievances in 2006, a decrease from the 23 last year. These grievances concerned IGP Supervisor sensitivity, the processing of grievances, Directive #4040 not being followed, interviews, requests for a grievance box in Protective Custody, and the weekly rounds of the S-Block made by the Lakeview IGP Supervisor.

Code 49, Staff Conduct, had 68 grievances in 2006, an increase from the 46 last year. These grievances alleged threats, verbal abuse, physical contact, and improper staff behavior.

Gowanda Correctional Facility

There were 505 grievances filed in 2006, a decrease from the 956 last year.

Code 6, Guidance, had 27 grievances in 2006, a decrease from the 65 last year. These grievances concerned program evaluations, the identification of program needs based on counselor's assessments, and program removals.

Code 22, Medical, had 22 grievances in 2006, a decrease from the 60 last year. These grievances concerned medications, quality of care and requests for specialist consultations.

Code 27, Tier I & II policy and procedure, had 15 grievances in 2006, a decrease from the 42 last year. These grievances concerned hearing procedures, biased proceedings and appeals.

Code 30, Package Room, had 37 grievances filed in 2006, a decrease from the 105 last year. These grievances concerned disallowed items, missing items, disposal options, damaged items and the request for refunds or compensation for items.

Code 49, Staff Conduct, had 186 grievances in 2006, a decrease from the 214 last year. These grievances alleged threats, verbal abuse, discriminatory remarks/treatment, retaliation, unprofessional searches and physical abuse.

Groveland Correctional Facility

There were 282 grievances filed in 2006, an increase from the 267 last year.

Code 30, Package Room, had 21 grievances in 2006, an increase from the 13 last year. These grievances concerned disallowed and missing items.

Code 49, Staff Conduct, had 48 grievances in 2006, a decrease from the 80 last year. These grievances alleged verbal harassment, physical assault, threats, discrimination and sexual harassment.

Lakeview Shock Incarceration Facility

There were 650 grievances filed in 2006, a decrease from the 837 last year.

Code 22, Medical, had 91 grievances in 2006, a decrease from the 138 last year. These grievances concerned requests to see specialists, delays in care, medications, medical permits and sick call requests.

Code 29, Inmate Property, had 1 grievance in 2006, a decrease from the 36 last year. This grievance concerned the condition of state issued clothing.

Livingston Correctional Facility

There were 242 grievances filed in 2006, a decrease from the 386 last year.

Code 22, Medical, had 67 grievances in 2006, a decrease from the 95 last year. These grievances concerned access to medical care, medications, requests for outside specialist consultations, denied sick call, delays in care and medical permits.

Code 37, Mess Hall, had 9 grievances in 2006, a decrease from the 20 last year. These grievances concerned access or removal from medical or religious diets and improper preparations.

Code 49, Staff Conduct, had 44 grievances in 2006, a decrease from the 51 last year. These grievances concerned physical abuse, verbal abuse, threats, discrimination and retaliation.

Orleans Correctional Facility

There were 535 grievances filed in 2006, a decrease from the 500 last year.

Code 27, Mess Hall, had 27 grievances in 2006, an increase from the 15 last year. These grievances concerned portions, CAD meals, special diets, food substitutions and meals on outgoing medical trips.

Code 49, Staff Conduct, had 121 grievances in 2006, an increase from 88 last year. These grievances alleged verbal harassment and threats, sexual harassment, discrimination, assaults, racial discrimination and incompetence.

Rochester Correctional Facility

There were 0 grievances filed in 2006, a decrease from the 2 last year.

Wende Correctional Facility

There were 1,817 grievances filed in 2006, an increase from the 1,579 last year.

Code 22, Medical, had 328 grievances in 2006, a decrease from the 329 last year. These grievances concerned challenges to medical care, treatment, medication prescriptions, special diet requests, delays in treatment, medical permits and specialist consultations.

Code 23, Housing-Internal Block Affairs, had 120 grievances in 2006, an increase from the 118 last year. These grievances concerned recreation, showers, meals, call outs, phone calls and hair cuts.

Code 30, Package Room, had 75 grievances in 2006, an increase from the 65 last year. These grievances concerned the applicability of prior CORC decisions, disallowed items, lost or damaged items and alleged improper interpretations of the revised directive by staff.

Code 49, Staff Conduct, had 385 grievances in 2006, an increase from 241 last year. These concerned allegations of harassment, assault, threats, verbal abuse, discrimination and retaliation.

Wyoming Correctional Facility

There were 421 grievances filed in 2006, an increase from the 379 last year.

Code 22, Medical, had 93 grievances in 2006, an increase from the 72 last year. These grievances concerned requests for prompt treatment, treatment from outside specialists, medication and medical permits.

Code 49, Staff Conduct, had 79 grievances in 2006, a decrease from the 85 last year. Grievances concerned allegations of verbal harassment, verbal threats, profanity and general harassment.

APPENDIX

- 1. Inmate Grievance A Statistical History
- 2. Grievances Filed By Facility By HUB
- 3. Grievances Filed Per 1,000 Inmates By Facility By HUB
- 4. 2006 Year End Statistical Report All Facilities
- 5. 2006 Year End Code Classification Report All Facilities
- 6. Central Office Review Committee (CORC) Year End Statistics
- Central Office Review Committee (CORC) Year End Code Classification Sheet

INMATE GRIEVANCE - A STATISTICAL HISTORY

Year	Pop/Dec.	Grievances Filed	Grievances Filed Per 1000	Grievances CORC	Grievances CMR
1985	35,141	22,507	640.5	4,299	2,127
1986	38,647	26,656	689.68	4,610	2,056
1987	40,842	26,900	658.6	4,884	2,087
1988	46,207	27,295	590.7	4,490	1,976
1989	52,941	32,480	619.6	5,171	2,084
1990	56,325	31,577	560.6	4,865	1,071
1991	59,131	31,816	538.1	4,609	187
1992	63,627	31,199	490.3	5,531	
1993	64,463	32,427	503.03	6,068	Land
1994	66,750	35,815	536.55	7,547	
1995	68,571	37,067	540.56	8,067	-
1996	69,846	37,236	533.1	8,468	-
1997	69,383	36,413	524.81	8,078	
1998	70,350	42,350	601.99	8,536	-
1999	71,403	45,797	641.39	9,548	2000
2000	70,490	41,281	585.63	10,527	
2001	69,164	45,624	659.65	11,754	
2002	67,117	44,399	661.52	12,395	
2003	66,056	45,266	684.66	14,432	
2004	64,663	44,587	689.53	15,374	-
2005	63,360	45,346	715.68	15,122	
2006	63,316	44,484	702.5	14,531	

NOTE: The inmate population for 1988 through 1995 includes both state inmates and the New York City inmates at Cape Vincent and Riverview.

GRIEVANCE SUBMISSIONS - HUB

Oneida:	2004	2005	2006
Camp Georgetown	16	6	7
Camp Pharsalia	12	10	42
Hale Creek - ASAT	26	91	122
Marcy/Marcy ASAT	444	600	301
Mid-State	631	713	664
Mohawk	797	624	589
Oneida	307	416	444
Summit Shock	12	9	13
Total:	2,245	2,449	2,482
Watertown:			
Cape Vincent	272	321	269
Gouverneur	693	821	903
Ogdensburg	145	85	102
Riverview	513	522	522
Watertown	197	165	110
Total:	1,820	1,914	1,906
Clinton:			
Adirondack	94	52	54
Altona	101	96	124
Bare Hili	588	676	746
Camp Gabriels	36	14	9
Chateaugay ASAT	44	58	5
Clinton - Annex	145	255	300
Clinton - Main	1,115	1,823	1,786
Franklin	363	492	592
Lyon Mt.	34	31	48
Upstate	3,830	3,531	3,626
Total:	6,350	7,028	7,290
Sullivan:			
Eastern	674	348	659
Mid-Orange	499	394	153
Otisville	253	984	297
Shawangunk	700	592	849
Sullivan	516	50	682
Ulster	58	484	61
Wallkill	330	298	436
Woodbourne	622		230
Total:	3,652	4,045	3,367

GRIEVANCE SUBMISSIONS - HUB

Green Haven:	2004	2005	2006
Beacon	42	73	127
Bedford Hills	491	438	436
Downstate	128	117	89
Downstate Recep.	280	369	494
Fishkill	1,127	1,448	1,371
Green Haven	2,397	2,925	3,135
Taconic	72	72	74
Total:	4,537	5,442	5,726
Great Meadow:			
Coxsackie	699	883	1,090
Greene	210	253	194
Great Meadow	2,130	2,364	2,136
Hudson	60	45	30
Mt, McGregor/Min.	5	1	2
Mt. McGregor/Med.	137	64	87
Moriah Shock	0	0	0
Washington	111	99	138
Total:	3,352	3,709	3,677
Wende:			
Albion	286	255	384
Attica	1,860	1,805	1,460
Buffalo	1	2	3
Collins	827	853	891
Gowanda	1,271	956	505
Groveland	297	267	282
Lakeview	750	824	650
Lakeview Shock	0	13	0
Livingston	454	386	242
Orleans	542	500	535
Rochester	4	2	0
Wende	1,962	1,579	1,817
Wyoming	443	379	421
Total:	8,697	7,821	7,190

GRIEVANCE SUBMISSIONS - HUB

Elmira:	2004	2005	2006
Auburn	2,700	2,364	2,732
Butler ASAT	21	45	62
Butler/Minimum	39	35	44
Cayuga	682	345	445
Elmira	1,841	1,913	2,189
Five Points	2,417	2,181	2,371
Monterey Shock	0	0	0
Southport	3,485	3,611	3,515
Willard	12	5	15
Total:	11,197	10,499	11,373
New York City:			
Arthur Kill	1,051	1,053	394
Bayview	79	74	66
Edgecombe	2	0	0
Fulton	2	2	1
Lincoln	1	1	0
Queensboro	42	13	16
Sing Sing	1,560	1,275	996
Total:	2,737	2,418	1,473
Total Filed			
State Wide:	44,586	45,345	44,484

GRIEVANCES FILED PER 1000 INMATES - HUB

1

Oneida HUB:	2004	2005	2006
Camp Georgetown	64.0	40.0	39.5
Camp Pharsalia	54.7	72.4	274.5
Hale Creek	70.0	208.8	285.7
Marcy	370.6	499.1	236.4
Mid-State	435.1	510.0	417.8
Mohawk	613.5	479.6	418.3
Oneida	257.5	346.3	375.0
Summit Shock	56.3	50.2	75.5
Watertown HUB:			
Cape Vincent	301.5	372.3	310.6
Gouverneur	670.2	795.5	870.7
Ogdensburg	242.4	142.6	170.8
Riverview	566.8	597.9	596.5
Watertown	301.2	254.6	168.9
Clinton HUB:			
Adirondack	168.4	92.6	96.7
Altona	211.7	200.4	259.4
Bare Hill	342.6	392.7	433.9
Camp Gabriels	113.9	74.0	49.7
Chateaugay	223.3	262.4	22.6
Clinton	985.1	549.2	469.4
Clinton-Annex	567.3	177.0	8.008
Franklin	211.2	286.0	345.1
Lyon Mt.	216.5	221.4	315.7
Upstate	3157.4	2,739.3	301.6
Sullivan HUB:			
Eastern	570.2	757.1	558.0
Mid-Orange	687.3	480.6	212.2
Otisville	422.3	656.6	495.8
Shawangunk	1346.1	1,944.6	1,563.5
Sullivan	675.3	1,176.9	896.1
Ulster	70.1	58.4	71.8
Wallkill	554.6	808.0	727.8
Woodbourne	787.3	378.6	291.5

GRIEVANCES FILED PER 1000 INMATES

Green Haven HUB:	2004	2005	2006
Beacon	210.0	328.8	540.4
Bedford Hills	583.8	533.4	516.5
Downstate	248.1	· 388.2	470.9
Fishkill	662.5	963.4	805.5
Green Haven	1,118.0	1,359.8	1,458.1
Taconic	248.3	240.8	235.6
Great Meadow HUB:			
Coxsackie	670.1	848.2	1,048.0
Hudson	107.3	108.1	108.3
Great Meadow	1,285.6	1,437.9	1,286.7
Greene	119.4	142.1	59.0
Mt. McGregor/Med	258.4	120.7	13.7
Mt. McGregor/Min	18.0	6.1	162.9
Moriah Shock	0.0	0.0	0.0
Washington	104.3	93.3	130.5
Wende HUB:			
Albion	251.9	218.3	329.6
Attica	851.8	818.3	663.3
Buffalo	5.4	18.3	26.3
Collins	706.8	728.4	792.0
Gowanda	730.8	546.9	291.0
Groveland	240.0	217.7	228.1
Lakeview	1,376.1	1,543.0	1,142.3
Lakeview Shock	0.0	28.8	0.0
Livingston	523.0	442.1	278.1
Orleans	512.2	493.5	532.8
Rochester	50.0	43.4	0.0
Wende	2,098.3	1,679.7	1,939.1
Wyoming	262.5	222.9	247.2

GRIEVANCES FILED PER 1000 INMATES - HUB

Elmira HUB:	2004	2005	2006
Auburn	1,521.1	1,333.3	1,539.1
Butler ASAT	98.1	316.9	375.7
Butler Min.	142.3	154.8	208.5
Cayuga	657.6	334.6	430.3
Elmira	1,002.7	1,047.0	1,197.4
Five Points	1,686.6	1,533.7	1,660.3
Monterey Shock	0.0	0.0	0.0
Southport	4,119.3	4,298.8	4,135.2
Willard	13.8	5.6	18.5
New York City HUB:			
Arthur Kill	1,109.8	1,123.7	416.0
Bayview	266.8	333.3	298.6
Edgecombe	6.2	0.0	0.0
Fulton	8.9	16.1	11.4
Lincoln	3.6	5.5	0.0
Queensboro	101.6	31.8	39.5
Sing Sing	891.9	731.4	574.3
STATEWIDE:	689.5	715.7	702.5

INMATE GRIEVANCE PROGRAM 2006 ALL REGIONS

		Current	4.00
2	Panellah at Committee Lavet	Month	YTD
1	Pending at Committee Level	1101	XXXXX
2	(On hand beginning of month)	007	XXXXX
2	Pending Superintendent's action (On hand beginning of month)	007	*****
3	Grievances submitted during current month	143	44484
3	Grievances submitted during current month	140	44404
4	Total: lines 1+2+3	2190	XXXXX
5	Withdrawn	20	540
6	Informally Resolved	143	4796
7	Not Heard by Committee Passed thru to Supt.	91	7739
ď	(Harassment, emergencies, unlawful, untimely)		
8	Heard by IGRC, closed favorable	203	5255
	(No Appeal)	201	2000
9	Heard by IGRC, closed unfavorable	284	6058
10	(No Appeal)	on	2646
10	Heard by IGRC, Dismissed	80	2040
11	Heard by IGRC, Appealed to Supt.	389	11962
12	Heard by IGRC, Referred to Supt.	128	3502
13	Heard by IGRC, Passed through to Supt.	80	1986
22	(Committee deadlocked)		10000
14	End of report, pending IGRC	Ü	XXXXX
40	(report next month line 1)	4400	www
15	Total: lines 5 thru 14	1422	XXXXX
16	(must equal total of lines 1 & 3) Answered by Supt, favorable	288	3120
10	(from lines 2,7,11 & 13)	200	3120
17	Answered by Supt, unfavorable	995	18567
	(from lines 2,7,11 & 13)	330	10007
18	Referrals answered by Supt, favorable	139	1510
	(from lines 2 & 12)		
19	Referrals answered by Supt, unfavorable	115	1992
ä,	(from lines 2 & 12)	242	
20	End of report, pending Supt.	0	XXXXX
	(report next month line 2)		27.202.01.014
21	Appeal to CORC, Institutional	910	13817
22	Passed thru to CORC, departmental	7	43
23	Non-Calendared contacts	403	29536
24	Grievances from SHU	110	11027

All Regions - 12/31/06	1700	1,500	
PROGRAM SERVICES	CM	YTD	Percent
1) Program Committee	0	830	1.9%
2) Incentive Wage Allowance	0	418	0.9%
3) Correspondence	0	1589	3.6%
4) Phone Home Program	0	85	0.2%
5) Visiting	0	433	1.0%
B) Guidance Unit/Counseling	0	1065	2.4%
7) Recreation (TV, Yard, Movies, Radio, etc.)	0	490	1.1%
B) Adult Basic Education	0	73 106	0.2%
9) GED	0	12	0.0%
0) College Programs	0	125	0.3%
1) Vocational Programs	0	253	0.6%
2) Work Assignments	0	28	0.1%
3) Hobby Shop/Arts & Crafts	0	7	0.0%
4) Volunteer Services	0	115	0.3%
5) Special Events/Inmate Organizations	0	745	1.7%
6) Religion	0	153	0.3%
7) Family Reunion Program	0	322	0.7%
8) Media Review	0	153	0.7%
9) General Library	0	529	1.2%
0) ASAT HEALTH SERVICES	U	328	1.270
A Company of the Comp	0	761	1.7%
1) Dental	o	8193	18.4%
2) Medical 2.1) HIPAA (Medical Records, Disclosure, etc.)	ő	152	0.3%
FACILITY OPERATIONS		2042	0 50/
3) Housing - Internal Block Affairs	0	2913	6.5%
3.1) Smoke Free Policy	0	37	0.1%
4) Special Housing Units	0	2045	4.6% 1.2%
5) Search & Seizure/Frisks/Contraband		522	
5.1) Strip Search	0	20	0.0%
5.2) Strip Frisk	0	34	0.0%
25.3) Pat Frisk (Female Inmate)	0	138	0.3%
6) Keeplock Policy & Procedure	ő	409	0.9%
7) Tier I and II Policy & Procedure	ŏ	489	1.1%
8) Tier III Policy & Procedure	0	1321	3.0%
9) Inmate Property	0	2252	5.1%
0) Package Room - #4911	o	728	1.6%
1) Rules & Regulations	, u	120	1.076
ADMINISTRATIVE SERVICES	0	71	0.2%
2) Industry	0	393	0.2%
Personal Property Claims - #2733 State Issue - #3081 Clothing, #4009 Hygiene items.	ő	630	1.4%
	o	690	1.6%
5) Commissary 6) Inmate Accounts	o	1054	2.4%
7) Mess Hall	ŏ	1578	3.5%
	o	214	0.5%
8) Laundry 9) Facility Maintenance	o	470	1.1%
COUNSEL	O.	470	1.170
0) Law Library	0	1001	2.3%
1) Legal Mail	ő	331	0.7%
Inmate Rights - Access/Courts/Counsel/Notary/etc.	ő	557	1.3%
3) Mandatory Court Surcharge	ő	66	0.1%
EXECUTIVE DIRECTION		00	0.170
4) Inmate Grievance Program	0'	876	2.0%
	Ö	45	0.1%
5) Temporary Release Committee	o	265	0.6%
6) Inter-Facility Transfers	0	126	0.3%
7) Grooming Standards 8) Inmate Liaison Committee	0	65	0.1%
9) Staff Conduct	o	7142	16.1%
9) Starr Conduct 0) Miscellaneous	ő	1362	3.1%
Total	o	44484	100.0%

STATE OF NEW YORK



DEPARTMENT OF CORRECTIONAL SERVICES

THE HARRIMAN STATE CAMPUS

1220 WASHINGTON AVENUE

ALBANY, N.Y. 12226-2050

BRIAN FISCHER ACTING COMMISSIONER EDWARD J. McSWEENEY
ASSISTANT COMMISSIONER
EXECUTIVE ASSISTANT

1,517

698

2,215

MEMORANDUM

TO:

Thomas G. Eagen, Director, IGP

FROM:

Christopher Lindquist, IGP Coordinator

RE:

CORC Statistical Report, for December, 2006

DATE:

January 16, 2007

I. A. Number of cases received in mail on appeal to CORC: 1,290
B. Number of cases pending transmittal from previous period: 278
C. Number of cases calendared but received prior month 0
D. Number of cases pending from previous period 647
E. Total active during period: 2,215

II. A. Number of cases transmitted during the period:

B. Cases pending hearing:

 Recal CORC
 : 0

 1/3/07 Calendar
 : 381

 To be Calendared
 : 317

C. Total pending Hearing:
D. Dispositions pending transmittal:
E. Total active during period (II. E. Must equal I.E.):

III. Number of cases disposed during period:

Month YTD:
Prescreen: 1,239 14,522
CORC 0 9
1,239 14,531

IV. Meritorious disposals:

Month: 453 or 37% of total disposed

YTD: 5,231 or 36% of total disposed

V. Average Days date filed to date received CORC: Month: 41 YTD: 39.3

Average Days at CORC: Month: 18 YTD: 19

Average Days date filed to date distributed: Month: 59 YTD: 58.3

CORC HEARINGS - PROGRAM SERVICES	12/1/06 -12/31/06	Current Month	YTD
1) Program Committee		20	195
2) Incentive Wage Allowance		14	98
		45	- 1
3) Correspondence			520
4) Phone Home Program		3	25
5) Visiting		. 8	133
6) Guidance Unit/Counseling		43	372
7) Recreation (TV, Yard, Movies, Radio, etc.)		18	118
8) Adult Basic Education		2	12
9) GED		3	26
10) College Programs		1	2
11) Vocational Programs		6	39
12) Work Assignments		2	68
13) Hobby Shop/Arts & Crafts		0	
14) Volunteer Services		0	. 1
15) Special Events/Inmate Organizations		1	29
16) Religion		37	258
17) Family Reunion Program		4	30
18) Media Review		7	66
19) General Library		2	33
20) ASAT		24	199
HEALTH SERVICES		700	
21) Dental		18	209
22) Medical		323	3209
22.1) HIPAA (Medical Records, Disclosure, etc.)		1	54
FACILITY OPERATIONS			
23) Housing - Internal Block Affairs		87	675
23.1) Smoke-Free Policy		2	.17
24) Special Housing Units		53	598
25) Search & Seizure/Frisks/Contraband		14	146
25.1) Strip Search		0	7
		2	26
25.2) Strip Frisk		ő	3
25.3) Pat Frisk (Female Inmates)		2	31
26) Keeplock Policy & Procedure		7	95
27) Tier I and II Policy & Procedure		14	114
28) Tier III Policy & Procedure		25	262
29) Inmate Property			
30) Package Room - #4911		44	518
31) Rules & Regulations		30	241
ADMINISTRATIVE SERVICE	S		0.0
32) Industry		4	20
33) Personal Property Claims - #2733	N-422	10	87
34) State Issue - #3081 Clothing, #4009 Hygiene it	ems.	6	91
35) Commissary		15	126
36) Inmate Accounts		15	203
37) Mess Hall		43	432
38) Laundry		3	37
39) Facility Maintenance		10	112
COUNSEL			100.16
40) Law Library		31	327
41) Legal Mail		19	165
42) Inmate Rights - Access/Courts/Counsel/Notary	/etc.	24	195
43) Mandatory Court Surcharge EXECUTIVE DIRECTION		3	12
44) Inmate Grievance Program		60	451
45) Temporary Release Committee		1	9
46) Inter-Facility Transfers		8	114
47) Grooming Standards		5	39
48) Inmate Liaison Committee		3	22
49) Staff Conduct		342	3291
50) Miscellaneous		53	387
MATERIAL PROPERTY OF THE PROPE		53.3	.30/

Ĭ.

NYS DEPARTMENT OF CORRECTIONAL SERVICES

INMATE GRIEVANCE PROGRAM

A Compilation of Grievances Filed by Facility, HUB, Nature and Type January 2006 - December 2006

continuos con	Georgetown	Hale Creek	Marcy	Midstate	Mohawk	Oneida	Pharsalia	Summit
PROGRAM SERVICES								
1 Program Committee	0	3	5	9	1	9	2	0
2 Incentive Wage Allowance	. 0	0	4	13	14	0	0	0
3 Correspondence	0	0	7	11	20	7	0	1
4 Phone Home Program	0	0	1	1	2	2	0	0
5 Visiting	0	0	11	0	6	1	2	0
6 Guidance Unit/Counseling	0	0	16	86	27	31	0	0
7 Recreation (Yard, Radio, etc.) 8 Adult Basic Education	0	1 0	1	6	20	6	0	0
9 GED	0	0	4	2	0	1	0	0
	0	0	0	5	0	0	0	0
10 College Programs 11 Vocational Programs	0	0	4	1	5	4	1	0
12 Work Assignments	0	1	1	0	12	6	1	0
13 Hobby Shop/Arts & Crafts	0	0	0	0	0	0	0	0
14 Volunteer Services	0	0	0	0	0	0	0	0
15 Special Events/Inmate Org.	0	0	5	0	1	1	0	0
16 Religion	0	0	13	7	15	3	1	0
17 Family Reunion Program	0	0	1	0	0	0	0	0
18 Media Review	0	0	2	0	3	3	0	0
19 General Library	0	0	2	1	8	6	0	0
20 ASAT	0	7	58	12	27	24	1	0
HEALTH SERVICES			50	12	41)	21		
21 Dental	0	3	5	4	1	1	0	0
22 Medical	4	34	154	209	87	43	1	1
22.1 HIPAA	0	0	2	1	0.	1	0	0
FACILITY OPERATIONS							-	
23 Housing/Internal Block	0	6	15	81	38	39	3	0
23.1 Smoking Policy	0	0	1	0	3	3	0	0
24 Special Housing Units	0	0	38	21	8	28	0	0
25 Search & Seizure/Contraband	0	0	8	3	8	5	-0	0
25.1 Strip Search	0	0	0	0	1	1	0	0
25.2 Strip Frisk	0	0	0	0	0	0	0	0
25.3 Strip Frisk (Female Inmate)	0	0	0	0	0	0	0	0
26 Keeplock Policy & Procedure	0	0	1	0	0	1	0	0
27 Tier land II P & P	0	0	3	9	7	9	0	0
28 Tier III Policy & Procedure	0	0	3	9	4	3	0	0
29 Inmate Property	0	0	- 1	6	22	1	1	0
30 Package Room - #4911	1	0	29	11	53	18	2	0
· 31 Rules & Regulations	0	1	7	3	29	8	2	0
ADMINISTRATIVE SERVICES								
32 Industry	0	0	0	. 0	0	1	0	0
33 Property Claims - #2733	0	0	В	1	3	1	0	0
34 State Issue - Dir. #3081, #4009.	0	1		2	6	2	3	0
35 Commissary	0	0	10	2	14	2	1	0
36 Inmate Accounts	2	0	16	6	11	2	1	
37 Mess Hall	0	2	31	18	15	6	4	
38 Laundry	0	0	0	0	0	1	0	1
39 Facility Maintenance	0	0	12	1	7	0	0	
COUNSEL								-
40 Law Library	0	1	9	5	3	7	0	
41 Legal Mall	0	0	7	3	1	1	0	0
42 Inmate Rights - Courts/Notary/etc.	0	0	3	5	11	5		
43 Mandatory Court Surcharge	0	0	- 1	0	0	1	0	
EXECUTIVE DIRECTION								
44 Inmate Grievance Program	0	- 1	2	7	1	13		
45 Temporary Release Committee 46 Inter-Facility Transfers	0	0	1	0		1		
47 Grooming Standards	0		1		9	8		
48 Inmate Liaison Committee	0	0	0	2	9 2	0		
49 Staff Conduct	0	57	81	91	60	94		
50 Miscellaneous	0	0	10	28	13	34		_
J. Miles Miles		O,	10	20	13	34		
TOTALS	7	122	601	664	589	444	42	13

WATERTOWN HUB

Cap	e Vincent G	nuemevuos	Ogdensburg	Riverview	Waterlown
PROGRAM SERVICES					
1 Program Committee	10	5	6	24	5
2 Incentive Wage Allowance	3	14	0	8	1
3 Correspondence	32	29	2	14	0
4 Phone Home Program	0	1	0	1	0
5 Visiting	1	8	0	1	1
6 Guldance Unit/Counseling	2	12	0	21	6
7 Recreation (Yard, Radio, etc.) 8 Adult Basic Education	10	0	0	1	0
9 GED	2	3	0	3	0
10 College Programs	3	0	0	0	0
11 Vocational Programs	0	1	0	6	0
12 Work Assignments	1	8	1	3	0
13 Hobby Shop/Arts & Crafts	0	0	0	0	0
14 Volunteer Services	0	n	0	0	0
15 Special Events/Inmate Org.	0	6	1	0	0
16 Religion	4	7	0	8	3
17 Family Reunion Program	0	0	0	0	0
18 Media Review	3	7	0	0	1
19 General Library	0	1	0	2	0
20 ASAT	- 4	13	3	24	- 1
EALTH SERVICES					
21 Dental	5	24	3	12	0
22 Medical	35	122	19	83	21
22.1 HIPAA	0	0	0	2	0
ACILITY OPERATIONS	- 10				
23 Housing/Internal Block	7	14	9	19	10
23.1 Smoking Policy	1	3	0	- 1	0
24 Special Housing Units	5	107	0	6	4
25 Search & Seizure/Contraband	0	20	2	7	1
25.1 Strip Search	0	0	0	0	0
25.2 Strip Frisk	0	2	0	0	0
25.3 Strip Frisk (Female Inmate)	0	0	0	0	0
26 Keeplock Policy & Procedure	0	8	2	1	0
27 Tier I and II P & P	1 0	12	1 0	11	0
28 Tier III Policy & Procedure	1	50	1	13	1
29 Inmale Property 30 Package Room - #4911	12	30	- 11	57	9
31 Rules & Regulations	0	25	3	7	0
DMINISTRATIVE SERVICES		20			
32 Industry	0	0	G	0	0
33 Property Claims - #2733	5	5	0	2	0
34 State Issue - Dir. #3061, #4009.	5	9	1	12	0
35 Commissary	1	15	1	10	0
36 Inmate Accounts	6	25	2	4	0
37 Mess Hall	12	47	0	12	
38 Laundry	0	1	0	0	
39 Facility Maintenance	2	7	0	2	1
COUNSEL					
40 Law Library	4	16	1	2	
41 Legal Mail	2	1	0	8	
42 Inmate Rights - Courts/Notary/etc.	5	11	1	3	
43 Mandatory Court Surcharge	0	0	0	4	
EXECUTIVE DIRECTION					
44 Inmate Grievence Program	2	38	1	4	
45 Temporary Release Committee	- 1	0	0	3	
46 Inter-Facility Transfers	0	4	0	17	
47 Grooming Standards	0	2		2	
48 Inmate Lizison Committee	0	0	0	2	
49 Staff Conduct	77	146		82	
50 Miscatlaneous	4	28	1	- 11	
TOTALS	269	903	102	522	- 11

Date	dirondack	Altona	Bare Hill	Chateaugay	Clinton	Clinton Annex	Franklin	Gabriels	Lyon Mountain	Upstate
PROGRAM SERVICES	0		40				-		-	
1 Program Committee	0	2	16	0	41		7	0		1
2 Incentive Wage Allowance 3 Correspondence	2	7	5	0	77	3	6	0		210
4 Phone Home Program	0	0	1	1	4		1	0		0
5 Visiting	0	0	3	0	6		5	0		38
6 Guidance Unit/Counseling	0	3	37	0	25		24	0		17
7 Recreation (Yard, Radio, etc.)	0	1	4	0	22		1	0		50
8 Adult Basic Education	0	0	3	0	1		0	0		4
9 GED	1	2	0	0	10		2	0		4
10 College Programs	0	0	0	0	0		0	0	_	1
11 Vocational Programs	0	0	2	0	1	0	6	0	_	0
12 Work Assignments	a	2	3	0	30			0		6
13 Hobby Shop/Arts & Crafts	0	0	0	0	0		0	0		Ó
14 Volunteer Services	0	0	0	0	0		0	0	_	0
15 Special Events/Inmate Org.	0	0	1	0	4		2	0	0	1
18 Religion	0	3	19	0	23		16	0		40
17 Family Reunion Program	0	0	0	0	12		0	0		0
18 Media Review	1	0	- 4	0	28	1	- 1	0	0	21
19 General Library	0	0	1	0	3	1	0	0	0	23
20 ASAT	1	3	18	0	17	3	11	0	0	6
HEALTH SERVICES							-			
21 Dental	5	4	38	0	66	3	38	10	2	86
22 Medical	12	13	184	0	298	45	168	4	8	757
22.1 HIPAA	0	0	2	0	9	2	1		0	38
FACILITY OPERATIONS										
23 Housing/Internal Block	0	7	38	٥	155	15	17	0	4	13
23.1 Smoking Policy	0	1	1	0	1	1	3		0	0
24 Special Housing Units	0	0	3		27					
25 Search & Seizure/Contraband	0	0	0		45					21
25.1 Strip Search	0	0	0		0					0
25.2 Strip Frisk	0	0	0	0	0					. 4
25.3 Pat Frisk (Female Inmete)	0	0	0		0					-
26 Keeplock Policy & Procedure	0	0			18					
27 Tier I and II P & P	0	0	5		35					
28 Tier III Policy & Procedure	1	0	- 5		28					85
29 Inmate Property	2	3	3	0	105			_	0	129
30 Package Room - #4911	3	12	20	0	119	-				45
31 Rules & Regulations	1	- 1	13	0	. 5	5	11	(0	5
ADMINISTRATIVE SERVICES		-							-	
32 Industry	0	0						-		
33 Property Claims - #2733	0	0	4		32					
34 State Issue - Dir. #3081, #4009.		1	8		15					
35 Commissary	0	4	5		55		-			
36 Inmate Accounts	4	3	20	0	124	-		-		71
37 Mess Hall	1	0	16	0	31					
38 Laundry 39 Facility Maintenance	0	0	2							
COUNSEL	V	0	- 4	U		0	5		. 0	
40 Law Library	1	3	19	0	36	2	5		1	194
41 Legal Mail	0	2	19	-						
42 Inmate Rights - Courts/Notary/etc.	0	1	3			-				
43 Mandatory Court Surcharge	1	0	0							
EXECUTIVE DIRECTION		0		V	-					0
44 Inmate Grievance Program	1	3	3	0	28	6	5		0	100
45 Temporary Release Committee	0	1	0						0	
48 Inter-Facility Transfers	2	6	3							
47 Grooning Standards	0	2	4		-					
48 Inmade Liaison Committee	0	0	1						0 0	
49 Staff Conduct	7	26	191						15	
50 Miscellaneous	3	2	18						0 0	
				-	40		10			80
TOTALS	54	124	746	5	1786	300	592	1	48	3626

SULLIVAN HUB

Control of the contro	Eastern	Mid-Oranga	Otisville	Shawangunk	Sullivan	Ulster	Wallkill	Woodboums
PROGRAM SERVICES					-			
1 Program Committee	27	3	. 9	13	37	0	14	
2 Incentive Wage Allowance	21	0	5	2	4	0	20	1
3 Correspondence	8	1	10	20	13	1	17	5
4 Phone Home Program	4	0	0	0	5	- 1	3	
5 Visiting	- 11	3	8	4	13	0	- 5	
6 Guidance Unit/Counseling	14	2	9	13	23	0	21	1
7 Recreation (Yard, Radio, etc.)	3	1	5	9	5	1	2	
8 Adult Basic Education	1	0	3	2	1	0	0	
9 GED	2	- 1	- 1	4	3	0	1	
10 College Programs	0	0	0	0	0	0	0	
11 Vocational Programs	5	4	0	3	1	0	16	
12 Work Assignments	8	3	8	7	2	1	6	
13 Hobby Shop/Arts & Crafts	. 1	0	1	- 1	0	0	0	
14 Volunteer Services	0	0	- 1	0	0	0	0	
15 Special Events/Inmate Org.	3	1	0	8	3	0	4	
16 Religion	15	2	1	11	11	2	- 11	
17 Family Reunion Program	21	0	0	4	8	1	. 2	
18 Media Review	0	0	1	3	6	0	4	
19 General Library	0	0	0	1	0	1	. 0	
20 ASAT	46	3	0	5	0	0	- 5	2
HEALTH SERVICES						- 33		
21 Dental	5	4	1	1	8	1	1	
22 Medical	101	19	58	177	124	5	70	61
22.1 HIPAA	12	2	0	2	0	.0	1	1
FACILITY OPERATIONS								
23 Housing/Internal Block	33	В	21	93	46	2	18	31
23.1 Smoking Policy	0	0	0	0	1	0	1	0
24 Special Housing Units	12	0	0	28	14	0	.0	1
25 Search & Seizure/Contraband	14	4	6	24	16	- 0	10	3
25.1 Strip Search	0	0	0	0	0	a		0
25.2 Strlp Frisk	0	0	0	0	0	0	0	0
25,3 Strip Frisk (Female inmate)	0	0	0	0	0	0	- 0	0
26 Keeplock Policy & Procedure	4	0	0	3	0	0	4	0
.27 Tier I and II P & P	7	0	5	30	5	0	8	0
28 Tier III Policy & Procedure	6	3	1	3	5	1	1	0
29 Inmate Property	8	1	10	9	12	4	7	2
30 Package Room - #4911	15	6	61	59	38	2	26	16
31 Rules & Regulations	1	0	7	22	54	3	2	5
ADMINISTRATIVE SERVICES								
32 Industry	9	0	0	0	0	0		0
33 Property Claims - #2733	5	0	1	13	2	D		
34 State Issue - Dir. #3081, #4009.	1	1	2	1	3	1		
35 Commissery	8	14	8	10	8	- 1	1	
36 Inmate Accounts	7	0	3		6	3		+
37 Mess Hail	16	2	6		29	1	19	
38 Laundry	0	0	0	4	1	0		
39 Facility Maintenance	2	1	8		29	0	- 1	
COUNSEL				1	-			
40 Law Library	25	1	- 4	20	21	1		
41 Legal Mail	13	1	0		4	0		2
42 Inmate Rights - Courts/Notary/etc.	4	0	2		0	0		3
43 Mandatory Court Surcharge	1	0	0		0	1		
EXECUTIVE DIRECTION		- 0		-			-	
44 Inmate Grievance Program	4	4	4	24	17	0		5 1
45 Temporary Release Committee	2	2	0		0	0		
48 Inter-Facility Transfers	2	1	9			2		2
47 Grooming Standards	2	0	0		3	1		
48 Inmate Liaison Committee	1	0	0		2	0		
49 Staff Conduct	112	45	10		78	18	7	
50 Miscellaneous	37	10	10		20	- 18		
SO MIDUORINATION	3/	10	10	33	20	- 6		9 13
TOTALS	659	153	297	849	682	61	436	6 230

	eacon B	adford Hills	Downstate	Downst Rec	Fishkill	Green Haven	Taconic
PROGRAM SERVICES 1 Program Committee	3	10	0	0	12	148	1
2 Incentive Wage Allowance	0	1	1	2	10	76	0
3 Correspondence	1	5	0	6	53	103	1
4 Phone Home Program	2	0	0	4	1	4	0
5 Visiting	2	5	8	3	24	30	0
6 Guidance Unit/Counseling	0	- 1	1	12	13	110	- 1
7 Recreation (Yard, Radio, etc.)	5	3	0	10	5	9	0
8 Adult Basic Education	- 1	- 1	0	0	0	0	0
9 GED	1	1	0	0	- 1	2	0
10 College Programs	4	0	0	0	0	0	0
11 Vocational Programs	0	2	0	0	1	8	0
12 Work Assignments	0	3	4	1	20	7	0
13 Hobby Shop/Arts & Crafts	0	0	0	0	0	10	0
14 Volunteer Services	0	0	0	0	0	1	0
15 Special Events/Inmate Org.	1	2	0	1	2	15	0
16 Religion	1	9	1	13	14	73	0
17 Family Reunion Program	0	3	2	0	4	34	0
18 Media Review	0	2	0	0	11	30	0
19 General Library	5	0	0	0	4	7	0
20 ASAT	6	0	0	0	7	9	- 1
HEALTH SERVICES							
21 Dental	В	2	2	4	33	5	0
22 Medical	28	44	18	50	205	479	18
22.1 HIPAA	0	1	0	0	8	0	1
FACILITY OPERATIONS							
23 Housing/Internal Block	28	44	2	43	30	215	5
23.1 Smoking Policy	0	0	0	0	1	0	0
24 Special Housing Units	0	13	0	6	207	81	0
25 Seerch & Seizure/Contraband	0	4	-1	4	36	43	0
25.1 Strip Search	0	1	1	1	0	0	0
25.2 Strip Frisk	0	0	0	.0	2	1	1
25.3 Strip Frisk (Female Inmate)	0	3	0	0	0	0	0
26 Keeplock Policy & Procedure	0	0	0	4	6	8	0
27 Tier I and II P & P	1	- 1	1	4	19	18	0
28 Tier III Policy & Procedure	0	5	0	0	27	19	0
28 Inmate Property	1	- 1	2	36	68	49	0
30 Package Room - #4911	5	24	18	20	101	447	4
31 Rules & Regulations	9	93	1	6	16	53	- 11
ADMINISTRATIVE SERVICES							
32 Industry	0	0	. 0		0		0
33 Property Claims - #2733	0	1	0	0	5	31	0
34 State Issue - Dir. #3081, #4009.	1	4	0	14	10	59	
35 Commissary	4	7	1	14	16	110	0
36 Inmate Accounts	0	1	0	13	20	141	2
37 Mesa Hall	5	12	0		39	92	0
38 Laundry	- 1	1	0		10	- 6	0
39 Facility Maintenance	0	9	- 1	- 11	18	41	- 1
COUNSEL					-		
40 Law Library	0	14	0		14	31	
41 Legal Mail	1	1	0	3	9		
42 Inmate Rights - Courts/Notary/etc.	0	5	1		27		
43 Mandatory Court Surcharge	0	0	2	25	2	3	
EXECUTIVE DIRECTION							
44 Inmate Grievance Program	- 1	5	0		18		
45 Temporary Release Committee	2	0	0		7		
46 Inter-Facility Transfers	0	0	1		2		
47 Grooming Standards	0	0	0		3		
48 Immate Liaison Committee	0	6	0	_	0	-	
49 Staff Conduct	0	86	18		227		23
50 Miscellaneous	0	0	4	42	13	105	- 2
TOTALS	127	436	89	494	1371	3135	7/

GREAT MEADOW HUB

coxsackie Grea	at Meadow	Greene	Hudson	Monah	McGregor Medi	vicGregor Min	Washington
inl	Ed	0	- 1		4	0	3
							1
					-		2
	_						0
							0
							12
							3
3		0	0	. 0	2	o	1
0		2	0	0	0	0	2
0	0	0	0	0	1	0	0
3	4	0	0	0	0	0	0
4	25	0	0	0	0	0	5
0	0	0	0	0	0	0	0
0	0	0	0	0	0	0	0
5	2	0	0	0	0	0	0
11	39	5	0	0	0	0	0
0	3	0	0	0	0	0	0
40	3	1	0	0	0	0	0
9	- 11	0	0	0	0	0	0
5	39	6	2	0	2	0	8
27	26	0	2	0	4	1	0
170	500	34	3	0	10	0	12
0	15	0	1	0	0	0	
49	173	7	0		_	0	
0	3	0	0	0		0	
0	212	7	0				
5	37	0	1	0	2		
0	0	1	0	0			
	0	0	0				
7	12	0	0	0			
31	5	3	0		3	0	
	1						
							4
						-	
							-
В	24	1	0)		2	0	
	-						
						-	-
0	0	0	0)	-	0	0	
42	40					-	
3	11	0	0	- 0			
3	111	0	0				
	400	77	40		1 22		
307	169 124	12	16				
	10 11 23 1 4 9 26 3 0 0 0 3 4 0 0 0 5 11 0 40 9 5 27 170 0 0 40 9 5 0 0 0 0 5 11 12 35 66 31 7 9 10 10 10 10 10 10 10 10 10 10	10	10	10	10	10	10

PROGRAM SERVICES	Aubum	Butter ASAT	Butler Min	Cayuga	Elmira	Five Points	Monterey	Southport	Willard
1 Program Committee	56	0	0	2	68	56	0	2	
2 Incentive Wage Allowance	0	0	0	3	7	8	0	1	(
3 Correspondence	72	3	1	17	84	90	0	342	(
4 Phone Home Program	9	0	0	2	0	1	0	4	
5 Visiting	30	1	1	4	25	28	0	17	(
6 Guidance Unit/Counseling	56	0	0	7	72	115	0	34	(
7 Recreation (Yard, Radio, etc.)	23	0	0	15	24	22	0	52	
6 Adult Basic Education	10	0	0	0	6	14	0	0	(
9 GED	3	0	0	0	4	12	0	3	
10 College Programs	1	0	0	0	1	0	0	- 1	-
11 Vocational Programs	0	0	0	0	8	5	0	1	
12 Work Assignments	16	1	-4	2	2	2	0	0	-
13 Hobby Shop/Arts & Crafts	5	0	0	0	2	0	0	0	
14 Volunteer Services	0	0	0	0	0	0	0	0	
15 Special Events/Inmate Org.	22	0	0	1	3	0	0	0	
16 Religion	52	4	1	4	49	31	0	54	
17 Family Reunion Program	4	0	0	a	3	0	- 0	2	
18 Media Review	42	0	0	3	2	33	0	29	(
19 General Library	10	0	0	13	12	4	0	7	
20 ASAT	9	1	0	6	16	14	0	0	
HEALTH SERVICES									
21 Dental	20	-1	0	4	63	30	0	60	
22 Medical	439	3	6	64	400	332	0	924	
22.1 HIPAA	21	0	0	2	0	2	0	1	
FACILITY OPERATIONS								-	
23 Housing/Internal Block	112	3	0	8	232	185	0	446	
23.1 Smoking Policy	6	0	0	0	0	0	0	1	
24 Special Housing Units	162	0	0	39	150	160	0	25	
25 Search & Seizure/Contraband	19	1	0	6	18	39	0	15	Y
25.1 Strip Search	3	0	0	0	2	3	0	D	
25.2 Strip Frisk	2	0	0	0	1	1	0	. 1	
25.3 Strip Frisk (Female Inmate)	0	0	0	0	0	0	0	0	
26 Keeplock Policy & Procedure	33	0	0	0	0	3	0	1	
27 Tier I and II P & P	38	0	0	2	2	23	0	8	
28 Tier III Policy & Procedure	24	0	0	15	20	18	0	30	
29 Inmate Property	184	4	0	6	41	14	0	163	
30 Package Room - #4911	101	0	4	25	108	83	0	54	
31 Rules & Regulations	56	1	0	8	11	15	0	42	
ADMINISTRATIVE SERVICES									
32 Industry	6	0	0	0	8	0	0	0	1
33 Property Claims - #2733	19	0	0	15	15	55	0	21	
34 State Issue - Dir. #3081, #4009.	27	0	0	- 11	19	57	0	33	
35 Commissary	34	0	1	3	36	62	0	50	
36 Inmate Accounts	56	3	2	3	44	46	0	92	
37 Mess Hall	51	10	1	24	169	130	0	115	
38 Laundry	9	0	0	1	8	20	0	27	1
39 Facility Maintenance	50	0	2	3	43	3	0	27	1
COUNSEL									
40 Law Library	71	1	1	8	32	38	0	178	
41 Legal Mail	43	0	0	3	1	10	0	70	
42 Inmate Rights - Courts/Notary/etc.	94	- 1	0	4	55	2	0	22	
43 Mandatory Court Surcharge	0	0	0	0	0	0	0	0	
EXECUTIVE DIRECTION									
44 Inmate Grievance Program	72	0	0	11	32	47	0	102	
45 Temporary Release Committee	1	0	0	0	1		0	0	
46 Inter-Facility Transfers	13		0	8	1		. 0	6	
47 Grooming Standards	5		0	3	2			1	
48 Inmate Liaison Committee	4	0	0	0	5		0	1	-
49 Staff Conduct	537	24	20	77	219		0	319	
50 Miscellaneous	0	3	0	13	67	76	0	133	

Style	Arthurkill	Bayview	Edgecombe	Futton	Lincoln	Sing Sing	Queensboro
PROGRAM SERVICES							
1 Program Committee	8	0	0	0	0	15	0
2 Incentive Wage Allowance	6	- 1	0	0	0	16	0
3 Correspondence	3	0	0	0	0	45	0
4 Phone Home Program	2	0	0	0	0	18	0
5 Visiting 8 Guldance Unit/Counseling	3	0	0	0	0	11	0
7 Recreation (Yard, Radio, stc.)	5	0	0	0	0	6	0
8 Adult Basic Education	0	0	0	0	0	0	0
9 GED	2	0	0	0	0	0	0
10 College Programs	0	0	0	0	0	0	0
11 Vocational Programs	2	0	0	0	0	3	0
12 Work Assignments	4	0	0	0	0	2	0
13 Hobby Shop/Arts & Crafts	1	0	0	0	0	2	a
14 Volunteer Services	0	0	0	0	0	0	
15 Special Events/Inmate Org.	2	0	0	0	0	1	0
16 Religion	5	0	0	0	0	6	0
17 Family Reunion Program	D	0		0	0	24	0
18 Media Review	- 1	0	0	0	0	1	
19 General Library	3	0	0	0	0	2	
20 ASAT	5	6	0	0	0	8	0
HEALTH SERVICES	5				D	13	1
21 Dental	108	18	0	0	0	236	1
22 Medical 22.1 HIPAA	2	0	0	0	0	8	
FACILITY OPERATIONS	- 2	-	U				
23 Housing/Internal Block	50	1	0	. 0	0	51	0
23.1 Smoking Policy	1	0	0	0		0	
24 Special Housing Units	5	0	0	0	0	24	
25 Search & Selzure/Contraband	7	1	D		0	25	0
25.1 Strip Search	0	0	0	0	0	0	0
25.2 Strip Frisk	1	0	0	1	0	7	0
25.3 Strip Frisk (Female Inmate)	0	0	0	0	0	0	0
26 Keeplock Policy & Procedure	0	0	0	0	0	20	
27 Tier I and II P & P	0	0		0	0	7	
28 Tier III Policy & Procedure	1	0		0	0	10	
29 Inmate Property	2	0		0	0	17	
30 Package Room - #4911	24	4		0	0	48	
31 Rules & Regulations	8	- 1	0	0	0	5	0
ADMINISTRATIVE SERVICES	1	0	0	D	0	0	0
32 Industry 33 Property Claims - #2733	0	0		0	0	7	
34 State Issue - Dir. #3081, #4009.	0	0		0	0	16	
35 Commissary	2	0			0	10	
36 Inmate Accounts	0	0		0	0	25	
37 Mess Hall	15	4		0	0	12	
38 Laundry	0	1		0		2	
39 Facility Maintenance	12	2	0	0	0		0
COUNSEL							
40 Law Library	3	0	0	0	0	13	0
41 Legal Mail	2	0	0	0	0	11	0
42 Inmate Rights - Courts/Notary/etc.	6	0					
43 Mandatory Court Surcharge	0	0	0	0	0	1	0
EXECUTIVE DIRECTION							
44 Inmate Grievance Program	3	1					
45 Temporary Release Committee	0	0					0
46 Inter-Facility Transfers	1	. 0					0
47 Grooming Standards	0	0					2 0
48 Inmate Liaison Committee 49 Staff Conduct	55	25					0
50 Miscellaneous	16	1					
THE MINISTER POLICE	,0			U	-		
TOTALS	394	66	0	1	0	996	3 16

ROGRAM SERVICES	Albion	Attica	Buffalo	Collins	Gowanda	Groveland	Lakeview	Lww ASACTC	Livingston	Orleans	Rochester	Wende	Wyoming
1 Program Committee	1	36	0	4	14	4	0	0	7	17	0	32	
2 Incentive Wage Allowance	2	26	0	9	3	2	0			8	0	2	1
3 Correspondence	5	28	0	21	18	4	34	0		13	0	49	- 1
4 Phone Home Program	0	6	0	3	5	2	0			0	0	4	
5 Visiting	2	11	0	13	6	4	7	0		6	0	10	
6 Guidance Unit/Counsaling	5	27	0	28	27	10	8	0		18	0	44	2
7 Recreation (Yard, Radio, etc.)	2	33	1	6	2	10	2	0		3	0	27	
8 Adult Basic Education	0	2	0	0	0	0	0			1	0	3	
9 GED	0	1	0	1	0	3	1	0		5	0	3	-
10 College Programs	0	0	0	0	0		0			0		0	
11 Vocational Programs	1	3	0	2	6	1	0			5	0		
	2	1	0	0	4	5	0			6	0	13	
12 Work Assignments	0	1	0	0	0		0			0	0	4	
13 Hobby Shop/Arta & Crafts	0	2	0	0	0		0			0	0		
14 Volunteer Services	3		0	1	0	-	0			1	0		
15 Special Events/Inmate Org.		4			6		9			5			_
16 Religion	2	39	0	20						0			
17 Family Reunion Program	0	13	0	1	0		0				0		
18 Media Review	0	1	0	8	3	1	8						
19 General Library	0	10	0	4	0		0			10	0		- 1
20 ASAT	14	10	0	3	7	9	0	0	1	10	0	11.	-
EALTH SERVICES	-	no.		0.7		-					0	35	-
21 Dental	4	26	0	21	7		12				0		
22 Medical	54	157	0	234	22	63	91	0		65			- 3
2.1 HIPAA	0	3	0	3	0	2	0	0	3	3	0	0	
ACILITY OPERATIONS			- 10		-					-		400	
23 Housing/Internal Block	24	99	0	10	34	14	126				0		
3.1 Smoking Policy	1	0	0	0	. 1	1	1	0					
24 Special Housing Units	15	66	0	69	3		0						
25 Search & Seizure/Contraband	0	11	0	8	4		8			4	0		_
5.1 Strip Search	1	0	0	1	1		1						
25.2 Strip Frisk	0	0	0	1	0		0						
25.3 Strip Frisk (Female Inmate)	0	0	0	0	0		0						-
26 Keeplock Policy & Procedure	3	3	0	0	0	_	0	-			0		
27 Tier I and II P & P	0	9	0	18	15		25						
28 Tier III Policy & Procedure	0	20	0	20	2	0	34						
29 Inmate Property	1	102	0	28	13	19	1			1			
30 Package Room - #4911	33	76	2	22	37	21	5						
31 Rules & Regulations	10	37	0	1	4	20	3	0	10	14	0	10	
DMINISTRATIVE SERVICES													
32 Industry	2	4	0	0	0								
33 Property Claims - #2733	2	7	0	9	3		38	4	_				
34 State Issue - Dir. #3081, #4009.	18	33	0	43	5		24						
35 Commissary	5	23	0	15	9		4	-					
38 Inmate Accounts	11	62	0	25	5		20		-				
37 Mess Hall	15	56	0	70	9		28						
38 Laundry	0	24	0	4	0		7						
39 Facility Maintenance	- 1	16	0	21	7	1	30	0	0	6	0	12	
OUNSEL													
40 Law Library	3	33	0	17	2		7						
41 Legal Mail	0	9	0	6	2	0	2	0	1	0	0	11	
42 Inmate Rights - Courts/Notary/etc.	0	10	0	19	7		7						
43 Mandatory Court Surcharge	0	4	0	1	0	1		0	0	5	0	1	
ECUTIVE DIRECTION													
44 Inmate Grievance Program	2	45	0	10	9		26			7			
45 Temporary Release Committee	0	0	0	0	4					0			
46 Inter-Facility Transfers	1	20	0	11	1	4	13			3			
47 Grooming Standards	3	3	0	2	4				0	0	0	0	
48 Inmate Lipison Committee	1	8	0	0	1	0	(0	0	0	0	0	
49 Staff Conduct	121	202	0	68	186	48	59	0	44	122	0	385	
50 Miscellaneous	14	37	0	10	7			0					
SS INIDICIAL IOCOS													

UNUSUAL INCIDENTS

The following tables show unusual incidents by type by facility for incidents occurring during 2006.

1

FACILITY	2006
HAXIMUM SECURITY	
ATTICA	
ACCIDENT	5
ASSAULT ON INMATE	29
ASSAULT ON STAFF	39
ASSAULT ON OTHER	1
CONTRABAND	98
DEATH	6
DISRUPTIVE BEHAVIOR	12
FIRE	i i
PROPERTY LOST STOLEN	î
SELF-INJURY	6
SEXUAL MISCONDUCT	2
SUICIDE ATTEMPT	ī
EMPLOYEE WEAPON USE	16
OTHER INCIDENTS	14
TOTAL	231
AUBURN	
ACCIDENT	6
ASSAULT ON INMATE	57
ASSAULT ON STAFF	42
CONTRABAND	163
DEATH	6
DISRUPTIVE BEHAVIOR	12
EMPLOYEE MISCONDUCT	2
ESCAPE	1
FIRE	1
PROPERTY DESTRUCTION	1
PROPERTY LOST STOLEN	2
SELF-INJURY	3
SEXUAL MISCONDUCT	4
SUICIDE ATTEMPT	2
EMPLOYEE WEAPON USE	7
OTHER INCIDENTS	13
TOTAL	322
BEDFORD-F.	
ACCIDENT	4
ASSAULT ON INMATE	5
ASSAULT ON STAFF	23
CONTRABAND	13
DEATH	2
DISRUPTIVE BEHAVIOR	8

CILITY	2006
EMPLOYEE NISCONDUCT	5
PROPERTY LOST STOLEN	8
SELF-INJURY	4
SEXUAL MISCONDUCT	1
SUICIDE ATTEMPT	2
EMPLOYEE WEAPON USE	4
OTHER INCIDENTS	2
TOTAL	81
CLINTON	
ACCIDENT	14
ASSAULT ON INMATE	58
ASSAULT ON STAFF	27
ASSAULT ON OTHER	1
CONTRABAND	130
DEATH	3
DISRUPTIVE BEHAVIOR	16
EMPLOYEE MISCONDUCT	-4
ATTEMPTED ESCAPE	î
PROPERTY LOST STOLEN	3
SELF-INJURY	10
SEXUAL MISCONDUCT	3
SUICIDE ATTEMPT	3
EMPLOYEE WEAPON USE	,
EMPLOYEE JOB ACTION	11
OTHER INCIDENTS	2
WINER INCIDENTS	19
TOTAL	306
COXSACKIE	
ACCIDENT	2
ASSAULT ON INMATE	9
ASSAULT ON STAFF	21
CONTRABAND	21
DEATH	2
DISRUPTIVE BEHAVIOR	4
UTILITIES DISRUPTION	1
ENPLOYEE MISCONDUCT	3
PROPERTY LOST STOLEN	3
ENPLOYEE WEAPON USE	1
OTHER INCIDENTS	5
TOTAL	72
COXSACKIE RMU	
ACCIDENT	1

FACILITY	5006
ASSAULT ON INMATE ASSAULT ON STAFF CONTRABAND DEATH DISRUPTIVE BEHAVIOR PROPERTY LOST STOLEN SEXUAL MISCONDUCT OTHER INCIDENTS	1 2 2 21 1 1 1 2
TOTAL	32
DOWNSTATE	
ACCIDENT ASSAULT ON INMATE ASSAULT ON STAFF ASSAULT ON OTHER CONTRABAND DISRUPTIVE BEHAVIOR EMPLOYEE MISCONDUCT PROPERTY LOST STOLEN SELF-INJURY SEXUAL MISCONDUCT SUICIDE ATTEMPT EMPLOYEE WEAPON USE OTHER INCIDENTS	11 11 6 2 12 8 5 5 1 2 2
TOTAL	70
EASTERN	
ACCIDENT ASSAULT ON INMATE ASSAULT ON STAFF ASSAULT ON OTHER CONTRABAND DISRUPTIVE BEHAVIOR EMPLOYEE HISCONDUCT PROPERTY LOST STOLEN SEXUAL MISCONDUCT OTHER INCIDENTS	11 6 1 1 17 2 1 2 4
TOTAL	49
ELMIRA	
ACCIDENT ASSAULT ON INMATE ASSAULT ON STAFF CONTRABAND	20 85 25 114

ACILITY	2006
DEATH	5
DISRUPTIVE BEHAVIOR	11
EMPLOYEE MISCONDUCT	2
FIRE	2
PROPERTY LOST STOLEN	1
SELF-INJURY	8
SUICIDE ATTEMPT	12
EMPLOYEE WEAPON USE	6
OTHER INCIDENTS	22
TOTAL	313
FIVE POINTS	
ACCIDENT	5
ASSAULT ON INMATE	18
ASSAULT ON STAFF	9
CONTRABAND	78
DEATH	1
DISRUPTIVE BEHAVIOR	12
UTILITIES DISRUPTION	1
EMPLOYEE HISCONDUCT	3
SELF-INJURY	2
SUICIDE ATTEMPT EMPLOYEE WEAPON USE	1
OTHER INCIDENTS	7
TOTAL	138
GREAT MEADOW	
ACCIDENT	7
ASSAULT ON INMATE	87
ASSAULT ON STAFF	50
CONTRABAND	144
DEATH	2
DISRUPTIVE BEHAVIOR	25
ENPLOYEE MISCONDUCT	1
ATTEMPTED ESCAPE	1
PROPERTY LOST STOLEN	4
SELF-INJURY	9
SEXUAL MISCONDUCT SUICIDE ATTEMPT	1
EMPLOYEE WEAPON USE	30
OTHER INCIDENTS	26
TOTAL	388
GREEN HAVEN	1

ACILITY	2006
ACCIDENT ASSAULT ON INMATE ASSAULT ON STAFF CONTRABAND DEATN DISRUPTIVE BEHAVIOR EMPLOYEE MISCONDUCT FIRE PROPERTY LOST STOLEN SELF-INJURY SUICIDE ATTEMPT EMPLOYEE WEAPON USE OTHER INCIDENTS	13 23 24 75 3 4 2 3 5 2
TOTAL	167
SHAWANGUNK	
ACCIDENT ASSAULT ON INMATE ASSAULT ON STAFF CONTRABAND DEATH EMPLOYEE MISCONDUCT PROPERTY LOST STOLEN OTHER INCIDENTS	6 5 2 12 1 1 1 1 8
TOTAL	36
SING SING	
ACCIDENT ASSAULT ON INMATE ASSAULT ON STAFF ASSAULT ON OTHER CONTRABAND DEATH DISRUPTIVE BEHAVIOR UTILITIES DISRUPTION EMPLOYEE MISCONDUCT FIRE PROPERTY LOST STOLEN SELF-INJURY SEXUAL MISCONDUCT SUICIDE ATTEMPT EMPLOYEE WEAPON USE OTHER INCIDENTS	6 25 33 2 99 4 7 1 11 12 3 5 1 11
TOTAL	232

ACILITY	2006
SOUTHPORT	
ACCIDENT ASSAULT ON INMATE ASSAULT ON STAFF CONTRABAND DISRUPTIVE BEHAVIOR SELF-INJURY SUICIDE ATTEMPT EMPLOYEE WEAPON USE OTHER INCIDENTS	4 6 24 27 16 1 1 13 13
TOTAL	104
SULLIVAN	
ACCIDENT ASSAULT ON INMATE ASSAULT ON STAFF ASSAULT ON OTHER CONTRABAND DEATH DISRUPTIVE BEHAVIOR PROPERTY LOST STOLEN SELF-INJURY SUTCIDE ATTEMPT EMPLOYEE WEAPON USE OTHER INCIDENTS	48 26 1 155 3 7 4 1 1 8
TOTAL	82
UPSTATE	
ACCIDENT ASSAULT ON INMATE ASSAULT ON STAFF CONTRABAND DISRUPTIVE BEHAVIOR EMPLOYEE MISCONDUCT FIRE	11 7 37 56 39 2
PROPERTY LOST STOLEN SELF-INJURY EMPLOYEE WEAPON USE OTHER INCIDENTS	2 4 51 36
TOTAL	226
WALSH RMU	
ACCIDENT	1

FACILITY	2006
ASSAULT ON INMATE ASSAULT ON STAFF CONTRABAND DEATH DISRUPTIVE BEHAVIOR SELF-INJURY	1 3 2 24 1
SEXUAL MISCONDUCT OTHER INCIDENTS	1 1 3
TOTAL	37
WENDE	
ACCIDENT ASSAULT ON INMATE ASSAULT ON STAFF CONTRABAND DEATH DISRUPTIVE BEHAVIOR UTILITIES DISRUPTION EMPLOYEE MISCONDUCT PROPERTY LOST STOLEN SELF-INJURY SEXUAL MISCONDUCT SUICIDE ATTEMPT EMPLOYEE WEAPON USE OTHER INCIDENTS	9 30 26 73 2 10 1 9 2 6 3 3 9
TOTAL	190
WENDE RHU	
ACCIDENT ASSAULT ON INMATE ASSAULT ON STAFF CONTRABAND DEATH DISRUPTIVE BEHAVIOR OTHER INCIDENTS	2 2 1 4 11 1 4
TOTAL	25
MEDIUM SECURITY	
ADIRONDACK	
ACCIDENT ASSAULT ON INMATE ASSAULT ON STAFF CONTRABAND	4 3 3 7

ACILITY	2006
DISRUPTIVE BEHAVIOR EMPLOYEE MISCONDUCT	5
TOTAL	23
ALBION-F.	
ACCIDENT ASSAULT ON STAFF CONTRABAND DEATH DISRUPTIVE BEHAVIOR UTILITIES DISRUPTION PROPERTY LOST STOLEN SEXUAL MISCONDUCT TEMPORARY RELEASE	66 48 11 55 11 14
OTHER INCIDENTS	3
TOTAL	34
ALTONA	1
ACCIDENT ASSAULT ON INMATE CONTRABAND DEATH DISRUPTIVE BEHAVIOR EMPLOYEE HISCONDUCT OTHER INCIDENTS	6 3 5 1 1 1 1
TOTAL	18
ARTHUR KILL	
ACCIDENT ASSAULT ON INMATE ASSAULT ON STAFF CONTRABAND DEATH DISRUPTIVE BEHAVIOR EMPLOYEE MISCONDUCT PROPERTY LOST STOLEN SEXUAL MISCONDUCT SUICIDE ATTEMPT OTHER INCIDENTS	7 4 5 28 2 2 6 2 6 1 2
TOTAL	65
BARE HILL	

ACILITY	2006
ACCIDENT ASSAULT ON INMATE ASSAULT ON STAFF CONTRABAND DEATH DISRUPTIVE BEHAVIOR EMPLOYEE MISCONDUCT PROPERTY LOST STOLEN SEXUAL MISCONDUCT SUICIDE ATTEMPT GTHER INCIDENTS	3 8 5 23 2 5 8 1 4 2 7
TOTAL	68
BAYVIEW-FEHALE	200
ACCIDENT CONTRABAND EMPLOYEE MISCONDUCT PROPERTY LOST STOLEN TEMPORARY RELEASE	1 4 4 5 15
TOTAL	29
BUTLER	
ACCIDENT CONTRABAND EMPLOYEE MISCONDUCT	1 2 1
TOTAL	4
CAPE VINCENT	
ACCIDENT ASSAULT ON INMATE ASSAULT ON STAFF CONTRABAND DISRUPTIVE BEHAVIOR UTILITIES DISRUPTION EMPLOYEE MISCONDUCT FIRE OTHER INCIDENTS	5 1 1 10 2 1 3 1 2
TOTAL	26
CAYUGA	
ACCIDENT ASSAULT ON INHATE	9 3

ACILITY	2006
ASSAULT ON STAFF	1
CONTRABAND	14
DISRUPTIVE BEHAVIOR	3
ATTEMPTED ESCAPE	1
PROPERTY LOST STOLEN	î
SEXUAL MISCONDUCT	1
SUICIDE ATTEMPT	1
EMPLOYEE WEAPON USE	1
TOTAL	35
COLLINS	
ACCIDENT	18
ASSAULT ON INHATE	. 8
ASSAULT ON STAFF	4
CONTRABAND	21
DEATH	2
EMPLOYEE MISCONDUCT	4
PROPERTY LOST STOLEN	1
SELF-INJURY	1
OTHER INCIDENTS	3
TOTAL'	62
FISHKILL	
ACCIDENT	18
ASSAULT ON INMATE	2
ASSAULT ON STAFF	7
CONTRABAND	29
DEATH	5
DISRUPTIVE BEHAVIOR	7
EMPLOYEE MISCONDUCT	5
PROPERTY LOST STOLEN	2
SUICIDE ATTEMPT	1
TEMPORARY RELEASE	8
EMPLOYEE WEAPON USE	4
EMPLOYEE JOB ACTION	1
OTHER INCIDENTS	14
TOTAL	103
FRANKLIN	
ACCIDENT	5
ASSAULT ON INNATE	10
ASSAULT ON STAFF	4
CONTRABAND	17
DEATH	2

ACILITY	2006
DISRUPTIVE BEHAVIOR EMPLOYEE MISCONDUCT SEXUAL MISCONDUCT OTHER INCIDENTS	2 1 1 7
TOTAL	49
GOUVERNEUR	42
ACCIDENT	
ASSAULT ON INMATE ASSAULT ON STAFF CONTRABAND DISRUPTIVE BEHAVIOR SUICIDE ATTEMPT EMPLOYEE WEAPON USE OTHER INCIDENTS	5 2 11 3 1 1
TOTAL	32
GOWANDA	
ACCIDENT ASSAULT ON INMATE ASSAULT ON STAFF ASSAULT ON OTHER CONTRABAND DEATH DISRUPTIVE BEHAVIOR EMPLOYEE MISCONDUCT FIRE PROPERTY LOST STOLEN SELF-INJURY SEXUAL MISCONDUCT SUICIDE ATTEMPT OTHER INCIDENTS	12 8 2 1 24 2 1 2 1 2 1 3 2 2 3
TOTAL	64
GREENE	
ACCIDENT ASSAULT ON INMATE ASSAULT ON STAFF CONTRABAND DEATH DISRUPTIVE BEHAVIOR EMPLOYEE MISCONDUCT FIRE PROPERTY LOST STOLEN	7 29 19 68 2 11 4 2 3

ACILITY	2006
SEXUAL HISCONDUCT SUICIDE ATTEMPT OTHER INCIDENTS	1 2 6
TOTAL	154
GROVELAND	
ACCIDENT ASSAULT ON INHATE ASSAULT ON STAFF CONTRABAND DEATH DISRUPTIVE BEHAVIOR UTILITIES DISRUPTION EMPLOYEE MISCONDUCT FIRE PROPERTY LOST STOLEN OTHER INCIDENTS	14 4 3 17 3 1 1 1 1 1 7
TOTAL	53
HALE CREEK	
ACCIDENT CONTRABAND PROPERTY LOST STOLEN	3 1 2
TOTAL	6
HUDSON	
ACCIDENT ASSAULT ON INHATE ASSAULT ON STAFF CONTRABAND DEATH UTILITIES DISRUPTION EHPLOYEE HISCONDUCT PROPERTY LOST STOLEN SEXUAL MISCONDUCT TEMPORARY RELEASE OTHER INCIDENTS	3 4 1 13 1 1 1 1 1 1 1 1 1 2
TOTAL	41
LIVINGSTON	
ACCIDENT ASSAULT ON INMATE	8 5

ACILITY	2006
ASSAULT ON STAFF CONTRABAND DISRUPTIVE BEHAVIOR EMPLOYEE MISCONDUCT SELF-INJURY SEXUAL MISCONDUCT OTHER INCIDENTS	1 12 2 1 1 1 7
TOTAL	38
MARCY	
ACCIDENT ASSAULT ON INMATE ASSAULT ON STAFF ASSAULT ON OTHER CONTRABAND DEATH DISRUPTIVE BEHAVIOR UTILITIES DISRUPTION EMPLOYEE MISCONDUCT PROPERTY LOST STOLEN SELF-INJURY SEXUAL MISCONDUCT OTHER INCIDENTS	13 12 3 1 37 2 4 1 5 2 2 1 3 3 1 3 7 2 4 1 5 2 3 4 1 5 2 3 4 1 5 2 3 4 1 5 2 3 3 4 1 5 2 3 3 3 3 3 3 3 3 3 3 3 3 3 3 3 3 3 3
TOTAL	92
HID-ORANGE	
ACCIDENT ASSAULT ON INMATE CONTRABAND DEATH EMPLOYEE MISCONDUCT PROPERTY LOST STOLEN OTHER INCIDENTS	11 4 14 3 2 2 3
TOTAL	39
HID-STATE	
ACCIDENT ASSAULT ON INMATE ASSAULT ON STAFF CONTRABAND DEATH DISRUPTIVE BEHAVIOR EMPLOYEE MISCONDUCT FIRE	5 9 3 29 3 7 3 1

CILITY	2006
SELF-INJURY	2
SUICIDE ATTEMPT	1
EMPLOYEE WEAPON USE	1
OTHER INCIDENTS	6
TOTAL	70
MOHAWK	
ACCIDENT	7
ASSAULT ON INMATE	6
CONTRABAND	18
EMPLOYEE MISCONDUCT	3
PROPERTY LOST STOLEN	2
SELF-INJURY	1
SEXUAL MISCONDUCT	3
SUICIDE ATTEMPT	1
OTHER INCIDENTS	3
TOTAL	44
MT. MCGREGOR	
ACCIDENT	3
ASSAULT ON INHATE	1
CONTRABAND	8
DISRUPTIVE BEHAVIOR	2
UTILITIES DISRUPTION	1
EMPLOYEE MISCONDUCT	1
PROPERTY LOST STOLEN	2
SEXUAL HISCONDUCT	1
OTHER INCIDENTS	2
TOTAL	21
OGDENSBURG	
ACCIDENT	2
ASSAULT ON INNATE	i
ASSAULT ON STAFF	1
CONTRABAND	4
EMPLOYEE MISCONDUCT	1
SEXUAL MISCONDUCT	1
TOTAL	10
ONEIDA	
ACCIDENT	4
ASSAULT ON INMATE	3

ACILITY	2006
TOTAL	14
WASHINGTON	
ACCIDENT	6
ASSAULT ON INMATE	15
ASSAULT ON STAFF	7
CONTRABAND	39
DISRUPTIVE BEHAVIOR UTILITIES DISRUPTION	14
EMPLOYEE MISCONDUCT	1 5
PROPERTY LOST STOLEN	1 1
EMPLOYEE WEAPON USE	i
OTHER INCIDENTS	ŝ
TOTAL	94
WATERTOWN	
ACCIDENT	7
ASSAULT ON INMATE	3
CONTRABAND	12
DEATH DISRUPTIVE BEHAVIOR	1
UTILITIES DISRUPTION	1
ENPLOYEE MISCONDUCT	î
OTHER INCIDENTS	4
TOTAL	30
WOODBOURNE	
ACCIDENT	4
CONTRABAND	15
DEATH UTILITIES DISRUPTION	2
ENPLOYEE MISCONDUCT	1 2
FIRE	î
PROPERTY DESTRUCTION	î
PROPERTY LOST STOLEN	3
SEXUAL MISCONDUCT	1
OTHER INCIDENTS	3
TOTAL	33
MYOMING	
ACCIDENT	9
ASSAULT ON INMATE	24
ASSAULT ON STAFF	6

FACILITY	2006
CONTRABAND DEATH DISRUPTIVE BEHAVIOR UTILITIES DISRUPTION EMPLOYEE MISCONDUCT ESCAPE FIRE PROPERTY LOST STOLEN SEXUAL MISCONDUCT OTHER INCIDENTS	32 1 1 3 1 5 1 2
TOTAL	88
WYDNING ASACTC	
ASSAULT ON INMATE CONTRABAND	1
TOTAL	2
MINIMUM SECURITY	
BEACON	
ACCIDENT CONTRABAND EMPLOYEE MISCONDUCT	6 1 1
TOTAL	8
BUFFALO	
CONTRABAND TEMPORARY RELEASE	2 26
TOTAL	28
BUTLER HINIHUM	
ASSAULT ON STAFF CONTRABAND	1
TOTAL	2
EDGECOMBE	
ASSAULT ON INMATE CONTRABAND ESCAPE TEMPORARY RELEASE	1 5 1 38

ACILITY	2006
ASSAULT ON STAFF	4
CONTRABAND	15
DISRUPTIVE BEHAVIOR	6
EMPLOYEE MISCONDUCT	2
FIRE	1
PROPERTY DESTRUCTION	2
PROPERTY LOST STOLEN	1
SELF-INJURY	1
SEXUAL MISCONDUCT	4
SUICIDE ATTEMPT ENPLOYEE WEAPON USE	3
OTHER INCIDENTS	1 3
TOTAL	50
ORLEANS	
ACCIDENT	13
ASSAULT ON INHATE	16
ASSAULT ON STAFF	4
CONTRABAND	31
DISRUPTIVE BEHAVIOR	5
EMPLOYEE MISCONDUCT	2
PROPERTY LOST STOLEN	1
SEXUAL MISCONDUCT	2
OTHER INCIDENTS	1
TOTAL	75
OTISVILLE	
ACCIDENT	7
ASSAULT DN INMATE	2
CONTRABAND	3
DEATH	3
UTILITIES DISRUPTION	1
PROPERTY LOST STOLEN	1
EMPLOYEE WEAPON USE	1
OTHER INCIDENTS	1
TOTAL	19
RIVERVIEW	
ACCIDENT	7
ASSAULT ON INMATE	3
ASSAULT ON STAFF	3
CONTRABAND	3
DEATH	1
DISRUPTIVE BEHAVIOR	3

FACILITY	2006
EMPLOYEE MISCONDUCT	1
TOTAL	21
TACONIC-N.	
CONTRABAND	2
TOTAL	2
TACONIC-F.	
ACCIDENT ASSAULT ON STAFF CONTRABAND FIRE PROPERTY LOST STOLEN SUICIDE ATTEMPT	1 5 4 1 1 1
TOTAL	13
TACONIC ASACTC	
CONTRABAND SELF-INJURY	2
TOTAL	3
ULSTER	
ACCIDENT ASSAULT ON STAFF CONTRABAND DEATH DISRUPTIVE BEHAVIOR UTILITIES DISRUPTION EMPLOYEE MISCONDUCT OTHER INCIDENTS	9 3 6 1 2 1 1 1 2
TOTAL	25
WALLKILL	
ACCIDENT ASSAULT ON INMATE ASSAULT ON STAFF CONTRABAND FIRE OTHER INCIDENTS	7 1 1 3 1 1

ACILITY	2006
TOTAL	45
FULTON	
CONTRABAND	2
PROPERTY LOST STOLEN	ī
TEMPORARY RELEASE	24
TOTAL	27
LAKEVIEW RECEP-H.	
ACCIDENT	2
ASSAULT ON INNATE	3
ASSAULT ON STAFF	4
CONTRABAND DISRUPTIVE BEHAVIOR	5
SEXUAL MISCONDUCT	7
SUICIDE ATTEMPT	2
EMPLOYEE WEAPON USE	4
TOTAL	28
LINCOLN	
ACCIDENT	3
ASSAULT ON STAFF	1
CONTRABAND	7
UTILITIES DISRUPTION TEMPORARY RELEASE	2
A de la companya de l	28
TOTAL	41
LYON HOUNTAIN	1
ACCIDENT	2
CONTRABAND	1
EMPLOYEE MISCONDUCT	1
PROPERTY LOST STOLEN	1
TOTAL	5
MID-STATE HIN.	
ASSAULT ON STAFF	1
CONTRABAND	1
TOTAL	2
QUEENSBORO	

FACILITY	2006
ACCIDENT DEATH EMPLOYEE MISCONDUCT SUICIDE ATTEMPT	5 1 2 1
TOTAL	9
ROCHESTER	
CONTRABAND ESCAPE TEMPORARY RELEASE OTHER INCIDENTS	3 1 5 2
TOTAL	11
MINIMUM SHOCK	1
LAKEVIEW SHOCK-M.	
ACCIDENT ASSAULT ON INMATE ASSAULT ON STAFF CONTRABAND DISRUPTIVE BEHAVIOR UTILITIES DISRUPTION EMPLOYEE HISCONDUCT PROPERTY LOST STOLEN OTHER INCIDENTS	2 1 2 3 1 1 1 1
TOTAL	16
LAKEVIEW SHOCK-F.	
ACCIDENT ASSAULT ON INMATE SEXUAL MISCONDUCT	1 1
TOTAL	3
MONTEREY SHOCK	
ACCIDENT ASSAULT ON INMATE FIRE OTHER INCIDENTS	4 3 1 1
TOTAL	9
MORIAH SHOCK	

FACILITY	2006
ACCIDENT ASSAULT ON STAFF DEATH	8 2
OTHER INCIDENTS	i
TOTAL	12
SUMMIT SHOCK-M.	
ACCIDENT CONTRABAND	3 2
TOTAL	5
MINIMUM CAMPS	
CAMP GABRIELS	
ACCIDENT ASSAULT ON INMATE CONTRABAND DISRUPTIVE BEHAVIOR UTILITIES DISRUPTION	3 1 1 1 1 2
TOTAL	8
CAMP GEORGETOWN	
ASSAULT ON INHATE CONTRABAND OTHER INCIDENTS	1 4
TOTAL	6
CAMP NCGREGOR	
ASSAULT ON INHATE	1
TOTAL	- 1
CAMP PHARSALIA	
ACCIDENT ASSAULT ON INMATE CONTRABAND OTHER INCIDENTS	7 1 2 1
TOTAL	11
OTHER	

FACILITY	2006
CENTRAL OFFICE	
ACCIDENT PROPERTY LOST STOLEN EMPLOYEE WEAPON USE	7 4 1
TOTAL	12
GRAND TOTAL	5039